# A Systematic Review of Innovation Ecosystem Subcategory Metaphors: Towards Evidence-Based Policymaking

### Saeed Rahimi

PhD Candidate in Science and Technology Policymaking; Department of Information Technology Management; Tarbiat Modares University; Tehran, Iran Email: saeed.rahimi@modares.ac.ir

## Ali Shayan\*

Assistant Professor of Science and Technology Policymaking; Department of Information Technology Management; Tarbiat Modares University; Tehran, Iran Email: ashayan@modares.ac.ir

## Sepehr Ghazinoory

Professor in Industrial Engineering; Department of Information Technology Management; Tarbiat Modares University; Tehran, Iran; Email: Ghazinoory@modares.ac.ir

### **Amir Nazemi**

Assistant Professor in Technology Management; National Research Institute for Sciences Policy (NRISP); Tehran, Iran; Email: nazemi@nrisp.ac.ir

Received: 08, Jun. 2023 Accepted: 19, Aug. 2023

Abstract: In recent years, ecological metaphors have been widely used in the field of innovation. Such excessive preoccupation of researchers with common ecological metaphors such as ecosystems and lack of due attention to the development of other ecological axioms challenges its systematic conceptual web. This renders such metaphor a "boundary object" which would hinder linking theoretical discussions on innovation ecosystem to practical usages and policy making. Therefore, there is a need for an evidence-based approach to define and map the innovation ecosystem metaphorically so that the deployed concepts would constitute a part of the conceptual network of the innovation ecosystem. As an endeavor to EBP in the field of the innovation ecosystem, this study draws on Scaringella's and Radziwon's (2019) systematic review framework and the

Iranian Journal of Information Processing and Management

Iranian Research Institute for Information Science and Technology (IranDoc) ISSN 2251-8223 eISSN 2251-8231

Indexed by SCOPUS, ISC, & LISTA Special Issue | Spring 2024 | pp. 231-266 https://doi.org/10.22034/jipm.2024.711531



<sup>\*</sup> Corresponding Author



comparative-qualitative content analysis method based on the structured matrix which grounded in metaphor mapping. Upon analyzing the content of the selected articles, the ecological metaphors grounded in innovation ecosystems can be classified into two general categories: metaphors concerned with actor (species, population, and community) and metaphors concerned with environment (landscape, biome, and ecotone). As a tool, the developed framework enables innovation policymakers to make decisions based on an effectual understanding of seven hierarchical metaphorical layers of innovation ecosystems. Consequently, policymakers should not restrict their governance to the recommendations provided by the literature on ecosystems that is popular at the present time; rather, with the same energy, they should consider the multiple dimensions of innovation ecosystems in terms of actors, environment, and the relationships between them based on an ecological perspective.

**Keywords:** Innovation, Ecosystem, Ecology, Metaphor, Evidence-Based Policymaking (EBP)

# 1. Introduction

In recent decades, numerous researchers have metaphorically used ecological concepts to propose and develop theoretical frameworks, as well as to gain scientific insights (e.g., Moor, 1993; Iansiti and Levien, 2004; Iansiti and Richards, 2006; Allen et al., 2013; Zahra & Nambisan, 2012; Clarysse, 2014; Nambisan & Baron, 2013; Cornelissen, 2004; Morgan, 1980; and Veit & Ney, 2021). In fact, the wide range of metaphorical ideas in ecology (Shaw & Allen, 2018) enables researchers to uncover new dimensions in the realms of innovation, business, and management, and to gain fresh insights into the concealed aspects of phenomena (Cornelissen, 2004). This particularly holds true in the sphere of innovation, as there is significant compatibility between innovation and the ecological environment in terms of systematicity, complexity, dynamism, and other factors (Shaw & Allen, 2018) (Table 1).



Table 1. Similarity of natural ecosystem with innovation ecosystem

| Dimensions    | Key components                      | description (Shaw & Allen, 2018)   |
|---------------|-------------------------------------|--|
| systematicity | Interdependence<br>and organization | 'Natural ecosystems and innovation ecosystems are<br>both systems that are made up of entities joined by<br>relationships and some of these relationships are<br>organized in similar ways.'   |
|               | Entities                            | 'The entities in both types of systems are heterogeneous and appear to behave at different spatial scales and at different natural frequencies.'   |
|               | Relationships                       | 'In both types of ecosystems entities compete, attack, consume and also help each other in mutualistic situations.'  |
|               | Resource flows                      | 'Natural ecosystems use solar energy to power their use of nutrients to live, grow and reproduce. Innovation ecosystems also use physical energy sources to power processes that use other resources and they also use value creation in a similar way to energy, as a way to motivate and influence processes that involve their human elements.' |
|               | Sources                             | 'Both types of systems use information as a resource for streamlining their behaviors at different system levels.'   |
| complexity    | Numerous and varied feedback        | 'The interconnectedness of both types of systems with positive and negative feedback loops on different scales and with different lags makes each system difficult to study.'  |
|               | Inevitable error of studies         | 'Both ecology and business studies share errors such as collecting data for the sake of it, reifying particular phenomena because they are tangible while ignoring other phenomena because of bias.'   |
| dynamism      | Constant change                     | 'Natural and innovation ecosystems change continuously and change happens at different scales requiring different levels of analysis.'   |
|               | Processes of adaptation             | 'Both types of systems adapt to internal and external disruption.'   |
| managerial    | outputs<br>management               | 'There is a great interest by researchers in managing their outputs.'  |

Note. Own elaboration inspired from Shaw & Allen (2018)



Nevertheless, most researchers in this field have primarily focused on the metaphor of ecosystems and the relationships between actors (e.g., Adner, 2006; Jackson, 2011; Nambisan & Baron, 2013; Brusoni & Prencipe, 2013; Gobble, 2014; Autio & Thomas, 2014; Scozzi et al., 2017; Tamayo-Orbegozo et al., 2017; Bomtempo et al., 2017; Walrave et al., 2018; Gomes et al., 2018; Ding & Wu, 2018). As a result, other ecological levels (Figure 1), except in a few cases (such as biome and landscape (Shaw & Allen, 2018); ecotone (Ghazi Nouri et al., 2020); biosphere (Mercier-Laurent, 2015)), have been understudied. Such excessive preoccupation of researchers with common ecological metaphors, such as ecosystems, and lack of due attention to the development of other ecological principles (Ritala & Almpanopoulou, 2017), challenges the systematic conceptual framework (Lakoff & Johnson, 1980). The first characteristic of an innovation ecosystem as a conceptual metaphor is its systematization. It means that when we use a metaphor, we are transferring a thought system from one element to another. For example, in the 'argument is war' metaphor, terms such as Attack, defense, retreat, maneuver, counterattack, stalemate, withdrawal, surrender, victory, etc., are used systematically about aspects of the debate. The use of these terms is not accidental. A part of the conceptual network of war partially defines this concept of discussion and aligns with the appropriate language (Lakoff & Johnson, 1980). This characteristic of the conceptual metaphor also applies to the systemic conceptual web of the innovation ecosystem metaphor.

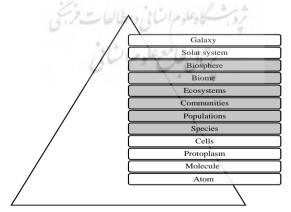


Figure 1. Ecological hierarchical levels (from species to biosphere)1

<sup>1.</sup> The definition of each level is presented in Table 1



Ignoring this feature reduces the metaphor of innovation ecosystems to a mimetic quality (Oh et al., 2016). On the other hand, this undermines the effectiveness of using the metaphor of a "boundary object" (Eppler and Platts, 2009; Romme, 2016; Spee & Jarzabkowski, 2016) in connecting theoretical discussions on innovation ecosystems to practical application and policy-making. This somehow leads to policy-making based on opinions rather than evidence (Sanderson, 2002). A boundary object is defined as "flexible epistemic artifacts that exist in multiple intersecting social worlds and fulfill the informational requirements of each" (Star & Griesemer, 1989). Therefore, there is a need for an evidence-based approach to redefine and map the innovation ecosystem in a metaphorical manner. The concepts deployed would then become integral components of the conceptual network within the innovation ecosystem. Evidence-based policymaking is based on making informed decisions, having a thorough understanding of the problem, using reliable evidence, achieving consensus and rationality in policymaking. and having access to a wealth of information (Campbell et al., 2007). However, opinion-based policy-making relies on preferences or expert judgment rather than relying on reliable and high-quality evidence as the basis (Sutcliffe & Court, 2005).

The systematic review has become widely recognized as an aid to evidence-based decision-making (Petticrew, 2003). By synthesizing the best available research on a specific topic, systematic reviews can make a significant contribution by summarizing existing knowledge and identifying areas of uncertainty (Petticrew, 2003). As a result, the pursuit of evidence-based policy has increasingly relied on systematic reviews of previous investigations in the relevant policy area (Pawson, 2002). To apply evidence-based policy in the field of innovation ecosystems, this study utilizes Scaringella and Radziwon's (2019) systematic review framework to redefine and conceptualize the metaphorical representation of the innovation ecosystem. Therefore, the structure of this study is designed as follows: The first section briefly reviews the theoretical background of the research. The second part explains the research methodology. The third part presents the findings of the research. The fourth part of the research discusses the findings and presents the policy and research implications.



# 2. Literature Background

There are two distinct approaches in literature toward metaphor (Lakoff & Johnson, 1980): classical and conceptual. In the classical view, metaphor is a rhetorical device in which one or more words are used in a non-literal sense to convey similar meanings. Its main function is to enhance and modify speech and writing. However, the conceptual metaphor is the act of "understanding and experiencing something" through "the terms and expressions of something else" (Lakoff & Johnson, 1980). Lakoff & Johnson (1980) refer to the foundation of this relationship, which occurs through correspondences between two sets, as "mapping". According to metaphor mapping, there is a mutual correspondence between two domains in ecological metaphors. The domain that contains objective and conventional concepts is called the source domain (in this research: natural ecosystem), while the one that contains abstract and subjective concepts is called the target domain (in this research: innovation ecosystem) (Figure 2). In the following, both semantic domains will be explained briefly:

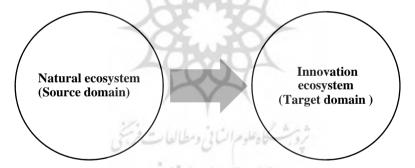


Figure 2. Mapping the framework of ecological metaphor

**Innovation ecosystem:** The innovation ecosystem, as a target domain, has been defined by many researchers. Ander (2006) defines an innovation ecosystem as "a collaborative arrangement" in which companies combine their individual offerings, such as technologies, to create integrated and customercentric solutions. Nambisan & Baron (2013) define an innovation ecosystem as "a network of loosely connected actors and entities that co-evolve capabilities around a shared set of technologies, knowledge, or skills, and work collaboratively or competitively to develop products and services." Gobble (2014) defines an

innovation ecosystem as dynamic and purposeful communities with complex and interconnected relationships based on cooperation, trust, and the co-creation of value. These communities specialize in leveraging a shared set of technologies and complementary competences. Gomes et al. (2018) define an innovation ecosystem as a group whose goal is the "co-creation or joint creation of value." It consists of interconnected and independent network actors, including the focal company, customers, suppliers, complementary innovators, and other regulatory institutions. Also, this definition includes the two components of cooperation and competition in innovation ecosystems and considers the life cycle of innovation ecosystems as the outcome of a co-evolutionary process. Granstrand & Holgersson (2020) define an innovation ecosystem as "a complementary whole that consists of actors, activities, byproducts (products, technologies, etc.), rules, and relationships that are vital for innovative performance for one or a group of actors."

**Natural ecosystem:** In ecology, an ecosystem consists of all the organisms and the abiotic components (or physical environment) with which they interact. The biotic and abiotic components are interconnected through nutrient cycles and energy flows (Odum & Barrett, 1971). From a biological perspective, the conceptual network of ecological concepts related to ecosystems has a diverse hierarchical range that spans from the biosphere to species (Odum & Barrett, 1971) (Figure 1). The most prominent concepts related to the ecosystem are presented in Table 2.

Table 2. Conceptual network of ecological concepts related to ecosystem

| Ecological o | concept    | Definition Page 2007   |
|--------------|------------|--|
| Species      |            | A species refers to a group of living organisms that have the possibility of gene transfer and reproduction, and their offspring have reproductive power in the future (Zachos, 2016). |
| Population   |            | Population denotes organisms belonging to a specific species located in a specific time and place and have the possibility of gene exchange (Wells & Richmond, 1995).                  |
| Community    | Definition | Community designates a set of population of different species that live in an assumed area and interact with each other.   |



| Ecological ( | concept              | Definition  |
|--------------|----------------------|---|
|              | Food<br>Network      | The food dependence of all living organisms on each other in the community can be compared to chained links, which is called a food chain. The interaction between food chains forms a food network (Allen & Hoekstra, 2015)  |
| Landscape    |                      | A landscape is geographical proximity in an area whose features have structural constraints and facilitators for the flow of materials and energy (Wu & Hobbs, 2007).   |
| Biome        |                      | Biome denotes relatively wide geographical areas, in each of which there are almost homogeneous plant and animal groups. The existence of biome depends on the macroclimate of the region. And among different climatic factors, the effect of temperature and humidity is more important than others in determining the characteristics of the biome and its living organisms (Bowman & Hacker, 2021). |
| Ecotone      | Definition           | An ecotone is an area that acts as a boundary or a transition between two ecosystems. Ecotone refers to species diversity and differentiation (called border species (Goldstein et al., 2000)) in the border areas of ecosystems (Attrill & Rundle, 2002).  |
|              | Ecocline             | Ecocline refers to the change in gradient of physicochemical characteristics (such as pH changes, salinity changes, water density changes and chemical changes) between two ecosystems (Attrill & Rundle, 2002).  |
| Evolution    | Definition           | In ecology, if a change in the genetic form of a species leads to a change in its behavioral characteristics and appearance, evolution is bound to happen (Hall & Strickberger, 2008). This change, in fact, occurs within the following four mechanisms:   |
|              | Mutation             | Changes in the genes of a species in such a way that its hereditary characteristics change leading to phenotypic change (Futuyma & Kirkpatrick, 2013).  |
|              | Migration            | Changes in the frequency of genes in a given population due to<br>the movement of species in long distances (for example, between<br>two ecosystems (Morjan & Rieseberg,2004).  |
|              | Natural<br>Selection | Change in environmental conditions in a way that leads to the survival, reproduction and evolution of organisms with genes adapted to new conditions and the elimination of weaker competitors (Lewontin ,1970).  |
|              | Gene Drift           | Change in the frequency of genes in a population because of random reasons such as floods, storms, etc (Futuyma & Kirkpatrick, 2013)).  |



| Ecological c | oncept               | Definition  |
|--------------|----------------------|---|
| Coevolution  | Definition           | It is notable that evolution can lead to a change in the genetic composition or the evolution of interacting species, whereby coevolution occurs (Wade, 2007).  |
|              | Mutual<br>Mutualism  | Both parties of the interaction benefit from each other, and inevitably, the continuation of the relationship in case of evolution of one party necessitates the evolution of the other party of the interaction (Bronstein, 2015). |
|              | Competition          | The concerned parties compete over shared sources and the evolution of one party in the interaction leads to the evolution of the competitor in case it leads to more exploitation of resources (Connell, 1980)).                   |
|              | Predation Parasitism | A relationship in which one party in the interaction benefits and the other party loses (Woolhouse and et al., 2002; Ballard, 2011).  |

# 3. Methodology

In order to accurately map the ecological metaphors in the field of innovation ecosystems, this paper utilizes Scaringella & Radziwon's (2019) systematic literature review framework. This framework combines the stages of a systematic review outlined by Tranfield et al. (2003) with the phases of a metanarrative review described by Greenhalgh et al. (2005). It offers a comprehensive and integrated approach to systematically investigate and analyze research. Table 3 outlines the seven-step process of the systematic review conducted in the present study, including its objectives and outcomes. Also, since maintaining the storyline and providing a comprehensive and detailed description of the research process is one of the most crucial factors for ensuring dependability (Guba, 1981), credibility (Shenton, 2004), and transferability (Lincoln and Guba, 1985) in qualitative research (McGinley et al., 2021), it is necessary to present the actions, outputs, and findings for each step. On the other hand, by explaining the details of the protocol, such as keywords, search strings, selected databases, etc., the present research also provides an opportunity to ensure the conformity of the research (Lincoln and Goba, 1985, as cited by McGinley et al., 2021).



Table 3. Review Design

| Steps                        |                                       | Objectives   | Expected outcomes   |
|------------------------------|---------------------------------------|--|---|
| Search<br>protocol           | Scoping<br>studies<br>(Step 2)        | Identifying Authentic database;<br>Identifying keywords  | <ul><li>1- Selecting the database</li><li>2- Initial list of keywords search</li></ul>              |
|                              | Initial search<br>(Step 1)            | Estimating the size and scope of the literature; defining search criteria; defining the criterion of relevance of articles with objectives | <ul><li>1- Determining inclusion and exclusion criteria</li><li>2- Search protocol</li></ul>        |
| Data collection & evaluation | Article search (Step 3)               | Creating a database including all relevant documents to the search protocols   | Relevant documents with bibliographic information   |
|                              | Article<br>selection<br>(Step 4)      | Identifying the main categories of articles  | Articles that best match with the objective of the research, which are put into related categories. |
|                              | Reference<br>backtracking<br>(Step 5) | Identifying the articles which<br>do not fit the first and second<br>category but are referred to in<br>the articles.                      | The complete list of articles relevant to the research  |
| Analysis                     | Content<br>analysis<br>(Step 6)       | Identification of key terms,<br>definitions, and theoretical<br>frameworks   | Content information analysis Identification of key invariants                                       |
|                              | Invariant analysis (Step 7)           | Comparison of invariants   | Development of a categories & framework   |

**Search protocol (step 1-2):** In order to provide a comprehensive review of the research background concerning the metaphorical redefinition and mapping of the innovation ecosystem, this section of the paper examines the studies conducted on subcategory metaphors of the innovation ecosystem in a step-by-step process based on primary and secondary research. The primary search aimed to identify articles that discuss the ecological redefinition of innovation ecosystems, while the secondary search focused on reviewing studies that explore the metaphorical mapping of innovation ecosystems. Upon conducting an initial search and adopting a comprehensive approach to obtain a manageable and representative sample of studies, keywords were identified. These keywords can be found in Table 4.

Table 4. Search protocol

| Primary searc    | ch                                     |                       | Secondary search  |   |  |  |
|------------------|--|-----------------------|-------------------|---|--|--|
| Search databas   | ie .                                   |                       | Search database   |   |  |  |
| database 1       | database 2                             | database 3            | database 1        | database 2                                  | database 3   |  |
| WoS              | -                                      | -                     | Google<br>Scholar | Scopus                                      | WoS  |  |
| Search keyword   | ls                                     |                       | Search keyword    | ls  |  |  |
| Term type 1      | Term type 2                            | Term type 3           | Term type 1       | Term type 2                                 | Term type 3  |  |
| ecosystem*       | Innovation                             | biology               | Mapping           | Innovation                                  | ecosystem*   |  |
| -                | -                                      | ecology               | Design            | -   | -  |  |
| -                | -                                      | metaphor              | Model             | -   | -  |  |
| -                | -                                      | analogy               | Business<br>model | -   | -  |  |
| -                | -                                      | lens                  | Framework         | -   | -  |  |
| -                |  | symbol                | Strategy          | -   | -  |  |
| -                | - )                                    |                       | Template          | -   | -  |  |
| -                |  | ₩                     | Structure         | -   | -  |  |
| Search protoco   | 1                                      | TOP                   | Search protocol   |   |  |  |
| Criterion        | import                                 | export                | Criterion         | import                                      | export   |  |
| Type of document | Non-article documents                  | articles              | Type of document  | Articles,<br>books, theses,<br>dissertation | industrial trail;<br>the internet<br>sources, etc. |  |
| Language         | non-English articles                   | English               | Language          | English                                     | -  |  |
| Domain           | Non-business-<br>economics<br>articles | BUSINESS<br>ECONOMICS | Domain            | -   | -  |  |
| Timespan         | -                                      | Up to January<br>2022 | Timespan          | Up to June<br>2020                          | -  |  |
| Type of search   | -                                      | TOPIC                 | Type of search    | -   |  |  |

**Data collection & evaluation (step 3-5):** The aim of this step was to identify the studies that best align with the research objective. To do so, in this step, a database containing all studies related to the search protocol, along with their bibliographic information, was created. From this database, 795 items were identified in the



primary search and 1321 items were identified in the secondary search. Search strings and the number of records for each search are listed in Table 5.

Table 5. Search strings

| Search Strings  | Scopus                         | Google<br>scholar   | WoS          | Duplicates        | Total  |
|---|--------------------------------|---------------------|--------------|-------------------|--|
| ecosystem* AND innovation* AND analogy*   | -                              | -                   | 9            | -                 | 9  |
| ecosystem* AND innovation* AND biology*   | -                              | -                   | 343          | -                 | 343  |
| ecosystem* AND innovation* AND ecology*   | -                              | -                   | 598          | -                 | 598  |
| ecosystem* AND innovation* AND lens*  | -                              | -                   | 101          | -                 | 101  |
| ecosystem* AND innovation* AND metaphor*  | 1                              | 1                   | 22           | -                 | 22   |
| ecosystem* AND innovation* AND symbol*  | 100                            | 始                   | 6            | -                 | 6  |
| Total   | ×\$.                           | -38                 | 1079         | -                 | 1079   |
| Total (excluding duplicates)  |                                | 为了                  | 795          | -                 | 795  |
| Search Strings  | Scopus                         | Google<br>scholar   | WoS          | Duplicates1       | Total  |
|   | /                              | Scriolar            |              | ·                 |  |
| ecosystem* AND innovat* AND business model*   | 16                             | 29                  | 8            | 9                 | 44   |
| 13%   | 16<br>21                       |                     | 8<br>5       |                   |  |
| business model* ecosystem* AND innovat* AND   | ومطالعات                       | 29                  | JA 37        | 9                 | 44   |
| business model* ecosystem* AND innovat* AND design* ecosystem* AND innovat* AND   | ومطالعات                       | 29                  | 5            | 9                 | 37   |
| business model* ecosystem* AND innovat* AND design* ecosystem* AND innovat* AND mapping* ecosystem* AND innovat* AND                                    | ومطالعات<br>21<br>ممالسان<br>7 | 29<br>20<br>6       | 5            | 9 9 5             | <ul><li>44</li><li>37</li><li>14</li></ul>             |
| business model* ecosystem* AND innovat* AND design* ecosystem* AND innovat* AND mapping* ecosystem* AND innovat* AND model* ecosystem* AND innovat* AND | 21<br>7<br>56                  | 29<br>20<br>6<br>90 | 5<br>6<br>21 | 9<br>9<br>5<br>43 | <ul><li>44</li><li>37</li><li>14</li><li>134</li></ul> |



| ecosystem* AND innovat* AND strategy *          | 21                   | 29                | 7   | 13          | 44    |
|---|----------------------|-------------------|-----|-------------|-------|
| Total   | 128                  | 193               | 50  | 83          | 288   |
| Duplicates2                                     | -                    | -                 | -   | -           | 64    |
| Total (excluding duplicates2)                   | -                    | -                 | -   | -           | 224   |
| Total (excluding language)                      | -                    | -                 | -   | -           | 210   |
| Search Strings                                  | Scopus               | Google<br>scholar | WoS | Duplicates1 | Total |
| ecosystem* AND business model * AND mapping *   | 0                    | 0                 | 1   | -           | 1     |
| ecosystem* AND business model * AND design*     | 6                    | 11                | 2   | -           | 19    |
| ecosystem* AND business model * AND strategy *  | 4                    | 3                 | 0   | -           | 7     |
| ecosystem* AND design * AND mapping *           | 100                  | 5                 | 2   | -           | 8     |
| ecosystem* AND model * AND business model *     | 132                  | 181               | 45  | -           | 358   |
| ecosystem* AND model * AND design *             | 47                   | 61                | 23  | -           | 131   |
| ecosystem* AND model * AND mapping *            | 48                   | 28                | 37  | -           | 113   |
| ecosystem* AND model * AND strategy *           | 49                   | 32                | 14  | -           | 95    |
| ecosystem* AND model * AND template *           | ع<br>علوم <i>ا</i> ل | ريال عالم         | 0   | -           | 1     |
| ecosystem* AND structure * AND business model * | 2                    | 1" +              | 1   | -           | 4     |
| ecosystem* AND structure * AND design *         | 6                    | 10                | 3   | -           | 19    |
| ecosystem* AND structure * AND model *          | 127                  | 122               | 114 | -           | 363   |
| ecosystem* AND structure * AND mapping *        | 9                    | 5                 | 6   | -           | 20    |
| ecosystem* AND structure * AND strategy *       | 12                   | 15                | 7   | -           | 34    |

| ecosystem* AND strategy * AND design *  | 10  | 8   | 2   | - | 20   |
|---|-----|-----|-----|---|------|
| ecosystem* AND strategy * AND mapping * | 6   | 18  | 3   | - | 27   |
| Total                                   | 460 | 500 | 260 | - | 1220 |
| Duplicates2                             | 36  | 93  | 17  | - | 109  |
| Total (excluding duplicates)            | 418 | 407 | 243 | - | 1111 |

Subsequently, the extracted items were evaluated in a step-by-step process, which involved checking the title, abstract, and text (refer to Table 6). Upon evaluation based on Greenhalgh et al. (2005) approach, reference backtracking was conducted to identify all related articles available in the references of the selected articles. According to the literature review, it is evident that no research has been conducted to redefine or map innovation ecosystems from an ecological perspective.

Table 6. Summarizing the process of article selection

| Primary search                                    | 1   | Secondary search <sup>1</sup>                     |      |
|---|-----|---|------|
| No. of initial sources                            | 795 | No. of initial sources                            | 1321 |
| Accepted sources according to title review        | 111 | Accepted sources according to title review        | 225  |
| Accepted sources according to abstract review     | 12  | Accepted sources according to abstract review     | 29   |
| Added sources according to reference backtracking | 0   | Added sources according to reference backtracking | 1    |
| Accepted sources according to text over-review    | 4   | Accepted sources according to text over-review    | 12   |
| Final accepted sources according to text review   | 0   | Final accepted sources according to text review   | 0    |

<sup>1.</sup> In the secondary search, although books, theses, and dissertations treatises were included in the import criteria the authors decided to limit the scope of their research after a general review of the extracted studies. In accordance with Webster and Watson (2002) claim that high-quality contributions are mainly found in authentic sources such as academic journals and conferences, only articles (both journals and conferences) were selected for evaluation, the output of which is available in Table 1.



As the systematic review of the existing literature indicates a lack of research background regarding the objective of this study, the authors adopt an exploratory approach. They base their agenda on the results of the evaluated articles in the systematic reviews, as well as highly cited research in innovation ecosystems. The aim is to identify the most significant studies on the definition or mapping of innovation ecosystems, which are selected as the unit of analysis. The output of the exploratory search is listed in Table 7.

Table 7. Relevant studies

| search Type | Authors                | Year | Title   | Focused ecological concepts  |
|-------------|------------------------|------|---|--|
| Primary     | Shaw &<br>Allen        | 2018 | Studying innovation ecosystems using ecology theory   | Species; population;<br>community; biome;<br>landscape; natural<br>ecosystem |
| Primary     | Breslin et al.         | 2021 | Developing a co-<br>evolutionary account of<br>innovation ecosystems                              | natural ecosystems; coevolution  |
| Primary     | Ghazinoory et al.      | 2021 | Innovation lives in ecotones, not ecosystems  | Ecotone  |
| Secondary   | Adner                  | 2006 | Match your innovation strategy to your innovation ecosystem                                       | natural ecosystems;<br>Relationships of organisms<br>(cooperation)           |
| Secondary   | Engler &<br>Kusiak     | 2011 | Modeling an innovation ecosystem with adaptive agents   | Natural ecosystem (modeling perspective)                                     |
| Secondary   | Tie & Lei              | 2014 | A Multi-Agent System<br>model framework of<br>Regional Technology<br>Innovation Ecosystem         | Natural ecosystem (modeling perspective)                                     |
| Secondary   | Oksanen &<br>Hautamäki | 2014 | Transforming regions into innovation ecosystems: A model for renewing local industrial structures | Natural ecosystem (modeling perspective)                                     |

| search Type   | Authors            | Year | Title  | Focused ecological concepts  |
|---------------|--------------------|------|--|--|
| Secondary     | Dubina,<br>Igor N  | 2015 | A business simulation<br>game as an approach<br>to model an innovation<br>ecosystem                    | Natural ecosystem (modeling perspective)                                 |
| Secondary     | Rabelo &<br>Bernus | 2015 | A holistic model of building innovation ecosystems   | Natural ecosystem (modeling perspective)                                 |
| Secondary     | Adner              | 2017 | Ecosystem as Structure:<br>An Actionable Construct<br>for Strategy                                     | Natural ecosystem (modeling perspective)                                 |
| Secondary     | Bushueva<br>et al. | 2017 | Representation of the<br>business model of textile<br>cluster as an innovating<br>network ecosystem    | Natural ecosystem (modeling perspective)                                 |
| Secondary     | Talmar et al.      | 2018 | Mapping, analyzing and designing innovation ecosystems: The Ecosystem Pie Model                        | Natural ecosystem (modeling perspective)                                 |
| Secondary     | lyawa et al.       | 2019 | Building a Digital Health<br>Innovation Ecosystem<br>Framework through<br>Design Science<br>Research   | Natural ecosystem (modeling perspective)                                 |
| Secondary     | Asefi et al.       | 2019 | Modeling a successful innovation ecosystem toward a sustainable community: The I-Reef (a review study) | Natural ecosystem (modeling perspective)                                 |
| Secondary     | Battistoni et al.  | 2020 | Design of an ecosystem to foster systemic eco-<br>innovation   | Natural ecosystem (modeling perspective)                                 |
| supplementary | Rubens<br>et al.   | 2011 | A Network Analysis of<br>Investment Firms as<br>Resource Routers in<br>Chinese Innovation<br>Ecosystem | natural ecosystems; natural<br>biome; Relationships<br>between organisms |

| search Type   | Authors                       | Year | Title  | Focused ecological concepts  |
|---------------|-------------------------------|------|--|--|
| supplementary | Jackson                       | 2011 | What is an innovation ecosystem  | natural ecosystems; food<br>network; Population/<br>community; Environmental<br>resources  |
| supplementary | Nambisan<br>& Baron           | 2013 | Entrepreneurship in innovation ecosystems: Entrepreneurs' self-regulatory processes and their implications for new venture success | natural ecosystems;<br>Relationships of<br>organisms (cooperation<br>and competition); co-<br>evolutionary; Environmental<br>resources |
| supplementary | Brusoni &<br>Prencipe         | 2013 | The organization<br>of innovation in<br>ecosystems: Problem<br>framing, problem solving,<br>and patterns of coupling               | natural ecosystems;<br>community; food chain/<br>network; Relationships of<br>organisms (cooperation and<br>competition)               |
| supplementary | Clarysse<br>et al.            | 2014 | Creating value in<br>ecosystems: Crossing<br>the chasm between<br>knowledge and business<br>ecosystems                             | natural ecosystems;<br>Relationships of<br>organisms(collaboration);<br>co-evolutionary; food<br>network; community /<br>population;   |
| supplementary | Gobble                        | 2014 | Charting the innovation ecosystem  | community; food network;<br>Relationships of organisms<br>(cooperation)  |
| supplementary | Autio &<br>Thomas             | 2014 | Innovation ecosystems: implications for innovation management?   | Natural ecosystems,<br>relationships of organisms,<br>food network, keystone<br>species  |
| supplementary | Scozzi<br>et al.              | 2017 | Managing open innovation in urban labs   | natural ecosystems;<br>Relationships of organisms<br>(cooperation and<br>competition)  |
| supplementary | Tamayo-<br>Orbegozo<br>et al. | 2017 | Eco-innovation strategic<br>model. A multiple-case<br>study from a highly eco-<br>innovative European<br>region                    | natural ecosystems;<br>Relationships between<br>organisms  |

| search Type   | Authors                              | Year | Title   | Focused ecological concepts  |
|---------------|--------------------------------------|------|---|--|
| supplementary | Bomtempo<br>et al.                   | 2017 | Developing new platform<br>chemicals: what is<br>required for a new<br>bio-based molecule<br>to become a platform<br>chemical in the bio-<br>economy? | natural ecosystems; Society<br>; Relationships between<br>organisms; keystone<br>species   |
| supplementary | Ding & Wu                            | 2017 | Innovation ecosystem<br>of CNG vehicles: A case<br>study of its cultivation<br>and characteristics in<br>Sichuan, China                               | natural ecosystems;<br>community; Relationships<br>between organisms   |
| supplementary | Walrave<br>et al.                    | 2018 | A multi-level perspective<br>on innovation<br>ecosystems for path-<br>breaking innovation   | natural ecosystems;<br>community; Relationships<br>between organisms; food<br>network  |
| supplementary | Gomes et al.                         | 2018 | Unpacking the innovation ecosystem construct: Evolution, gaps and trends  | natural ecosystems;<br>community; relationships of<br>organisms (cooperation and<br>competition);<br>co-evolutionary; life cycle |
| supplementary | Granstrand<br>&<br>Holgersson,<br>M. | 2020 | Innovation ecosystems:<br>A conceptual review<br>and a new definition.<br>Technovation, 90,<br>102098.  | Natural ecosystems,<br>evolution, relationships<br>between organisms<br>(cooperation and<br>competition)                         |

Analysis (steps 6-7): In order to analyze the content of the selected articles, this study utilizes the comparative-qualitative content analysis method proposed by Elo & Kyngäs (2008) (Figure 3) and the structured matrix (Hsieh & Shannon, 2005) grounded in metaphor mapping (Table 6). In comparative qualitative content analysis, the researcher conducts a qualitative analysis of the text by applying certain concepts and searching for instances of definitions and generalizations throughout the entire text (Elo and Kyngäs, 2008; Hsieh & Shannon, 2005). The ultimate goal is to reexamine existing data in a new context (Catanzaro, 1988). These data can also include categories, concepts, models, or hypotheses (Marshall

& Rossman, 1995). Also, in this type of analysis, depending on the purpose of the research, an analysis matrix (structured or unstructured) can be used (Kyngäs & Vanhanen, 1999), which is based on a theory, model, mind map, or literature review. (Sandelowski, 1995; Polit & Beck, 2004; Hsieh & Shannon, 2005). After designing the matrix, all data is reviewed and coded to ensure compliance or exemplification of identified categories (Polit & Beck, 2004). The matrix mentioned in the research was established based on the framework of conceptual metaphor mapping.

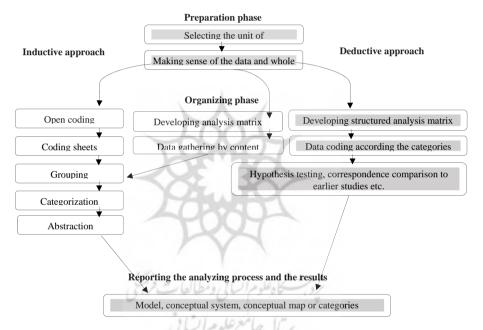


Fig 3. Preparation, organizing and resulting phases in the content analysis process (Elo and Kyngäs, 2008)

# 4. Findings

Upon analyzing the content of the articles, the ecological metaphors used in innovation ecosystems can be classified into two general categories: metaphors related to the environment (nonliving) (such as landscape, biome, and ecotone) and metaphors related to actors (living) (such as species, population, and community). Each category has sub-metaphors that are hierarchically related to each other. Table 8 illustrates metaphorical mappings of the mentioned concepts.

Table 8. Innovation ecosystem metaphor mapping matrix

|                   |            |  |                                  |                    |   | )  |   |
|-------------------|------------|--|----------------------------------|--------------------|---|--|---|
| source domain     | ain        |  | Target domain Metaphor           | Metaphor           | Key element<br>of metaphor  | References referring to concept (explicitly or   | Distinction with  |
| Dimension Concept | Concept    | Core   | 1                                | mapping            | mapping   | implicitly)  | similar metapnors   |
| Living            | Species    | Gene   | Innovation<br>ecosystem<br>actor | Innovation<br>gene |   | Unique business Explicit: Shaw and Allen (2018) model (as a gene); Evolution of the actor  | Development of the concept of gene to the mechanisms of evolution of the actors |
| Living            | Population | Possibility of gene Innovation exchange ecosystem actors (homogenc | (sno                             | Innovation         | Innovation Exchanging population tacit knowledge between actors with similar business model | Explicit: Shaw and Allen (2018) Focusing on the Implicit: population of knowledge exchange of tacit actors (for example Dubina (2015); knowledge between the Rabelo and Bemus (2015); lyawa same actors et al. (2019); Battistoni and Barbero (2020)), population of business actors (for example Dubina (2015); Tee and Lei (2014); lyawa et al. (2015); Rabelo and Bemus (2015); Tee and Lei (2014); lyawa et al. (2019); Bushueva et al. (2017)), population of policy-making actors (for example Asefi et al. (2020); Dubina (2015); Tie and Lei (2014); Rabelo and Bemus (2015); Iyawa et al. (2019)) and population of civil actors (for example Dubina (2015); Rabelo and Bemus (2015); Talmar (2020)). | Focusing on the exchange of tacit knowledge between the same actors             |



| source domain        | ain       |   | Target domain Metaphor   | Metaphor  | Key element<br>of metaphor  | References referring to concept (explicitly or  | Distinction with  |
|----------------------|-----------|---|--|---|---|---|---|
| Dimension Concept    | Concept   | Core  | )  | mapping   | mapping   | implicitly)   | similar metaphors   |
| Living<br>Non-living | Community | Network relationships of species Geographical proximity | Innovation ecosystem actors (heterogeneous) Innovation ecosystem environment | Innovation Value net community focused of evolution relationsh landscape the ecosystem environm landscape the ecosy immutabinat least in short terr regional/approach Directing ecosyste flows three structural facilitator constrain constrain | Innovation Value network community focused on coevolutionary relationships relationships relationships are ecosystem environment of andscape the ecosystem; immutability at least in the short term; regional/national approach; Directing ecosystem value flows through structural facilitators/ constraints | Value network Implicit: Jackson (2011); Gobble focused on co- (2014); Guerrero et al. (2016); evolutionary Bomtempo et al. (2017); Witt et al. (2018); Gomez et al. (2018); Ding and Wu (2018); Granstrand and Holgersson (2020) [Value network]: Jackson (2011) Brosni and Principe (2013); Gobble (2014); Explicit: Shaw and Allen (2018) environment of Implicit: macro-geographic coordinates (for example Asefi et al. (2017)), short term; coordinates (for example Asefi et al. (2020)) approach; the ruling political structure; (for regional/national example, Asefi et al. (2020); and the economic situation and macro competitive environment; ecosystem value (For example, Asefi et al. (2020; flows through Talmar (2020)). | Focusing the value network of innovation ecosystems into one of the four co-evolutionary mechanisms  Focusing on any immutable factor |

| source domain     | nain    |                           | Target domain Metaphor  | Metaphor            | Key element<br>of metaphor                       | References referring to concept (explicitly or  | Distinction with  |
|-------------------|---------|---------------------------|-------------------------|---------------------|--|---|---|
| Dimension Concept | Concept | Core                      | )                       | mapping             | mapping  | implicitly)   | similar metaphors                                       |
| Non-living        | Biome   | Climate                   | Innovation<br>ecosystem | Innovation<br>biome | Homogeneous variety of actors; regional/national | Homogeneous Explicit: Shaw and Allen (2018) variety of actors; Implicit: for example Asefi et al.( regional/national 2020); Dubina (2015); Rabelo | Focusing on<br>the formal and<br>informal institutional |
|                   |         |                           | ريخي                    |                     | approach;<br>Determining the                     | and Bernus (2015); Iyawa et al. (2019); Engler and Kusiak (2011)  | environment   |
|                   |         |                           | 4                       |                     | framework of                                     |   |   |
|                   |         | 2                         | -6                      | 3                   | how the actors                                   |   |   |
|                   |         |                           | طاله<br>ت               |                     | act by defining                                  |   |   |
|                   |         |                           | اوم<br>مرا              |                     | the rules of the                                 |   |   |
|                   |         |                           | انی<br>علو              | 3                   | game; Impact of                                  |   |   |
|                   |         |                           | ران<br>امع              | 1                   | the landscape                                    |   |   |
| Non-living        | Ecotone | Areas with                | Innovation              | Innovation          | Special areas                                    | Explicit: Ghazi Nouri et al. (2021) Focusing on boundary  | Focusing on boundar                                     |
|                   |         | extreme species ecosystem | ecosystem               | ecosystem           | of innovation;                                   | Implicit: Leader (for example   | actors  |
|                   |         | diversity in the          | boundary                | ecotone             | transition zone                                  | Dubina, (2015); Battistoni &  |   |
|                   |         | border areas              | 19/2                    |                     | ;buffer zones;                                   | Barbero (2020); Adner, (2017);  |   |
|                   |         |                           | 4                       |                     | border actors;                                   | Engler and Kusiak (2011)),  |   |
|                   |         |                           |                         |                     | Variety of                                       | investor(s) (for example Dubina   |   |
|                   |         |                           |                         |                     | actors; strong                                   | (2015); Tie and Lei (2014);   |   |
|                   |         |                           |                         |                     | differentiation of                               | Rabelo and Bernus (2015)) and   |   |
|                   |         |                           |                         |                     | actors in border                                 | actors in border champion(s) (for example Talmar,   |   |
|                   |         |                           |                         |                     | areas  | (2020))   |   |



# 5. Discussion and Conclusion

Following Scaringella and Radziwon's (2018) study, we conducted a systematic literature review on the metaphorical redefinition and mapping of innovation ecosystems. Our review included 2116 references, with 795 items in the primary search and 1321 items in the secondary search. As the systematic review of the existing literature indicates a lack of research background, we focused our systematic literature review (SLR) on 29 selected items. These items were derived from three different searches: three from the primary search, twelve from the secondary search, and fourteen from the supplementary search. Through metaphor mapping, we identified two major metaphors that are rooted in innovation ecosystems. The first set of metaphors is concerned with actors and includes species, population, and community. The second set of metaphors is concerned with the environment and includes landscape, biome, and ecotone. According to the metaphorical network of ecosystems, innovation ecosystems can be defined as follows: "An interconnected and complex community comprising various populations of actors (in terms of business models) that, within a specific landscape and biome, establish evolutionary and co-evolutionary relationships to form a value network with the goal of eco-innovation." Figure 4 provides a macro diagram illustrating the position of each metaphorical concept in relation to each other within this definition. The dimensions of each concept will be explained in detail below:

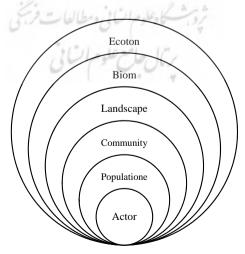


Figure 4. Ecological diagram of Innovation ecosystem



1- Innovation actor (gene): In all research, the species is considered an actor in the innovation ecosystem. Shaw and Allen (2018) focus on the evolution of innovation ecosystem actors and their business models, using genes as a metaphor for the actor's business model and mutations as innovations within that model. However, they have paid little attention to other mechanisms of evolution that can lead to innovation. Extrapolating from Shaw and Allen's (2018) study from a metaphorical perspective, the occurrence of innovation in an ecosystem can be divided into two different levels.

Evolutionary-oriented innovations include mutation, which refers to the spontaneous change in the actor's business model, and migration, which involves imitating the business model of other ecosystem actors. Survival-oriented innovations include predictable Variation-Selection-Retention, which occurs when an actor's business model is forced to change in order to adapt to predictable environmental changes. Additionally, random Variation-Selection-Retention/Drift can occur when an actor's business model is forced to change in response to a random environmental change.

2- Innovation population: According to Shaw and Allen (2018), population studies focus on the spatial proximity of similar business models, examining their historical foundations and the factors that contribute to the dominance of certain models over others. These studies also provide insight into the capacity and fluctuations of market size. Since the source domain of this metaphor emphasizes gene exchange as the primary factor in identifying a specific population, the population metaphor should focus on the interaction of similar individuals. The innovation population is a group of actors with the same business model who potentially share implicit knowledge about various aspects of their business model. In the existing literature on the modeling of innovation ecosystems, the population of actors is divided in different ways. The most common divisions include: population of knowledge actors with universities as a prominent example (Dubina, 2015; Rabelo & Bernus, 2015; Iyawa et al., 2019; Battistoni & Barbero, 2020), population of business actors with industries as a prominent example (Dubina, 2015; Rabelo and Bernus, 2015; Tie & Lei, 2014; Iyawa et al., 2019; Bushueva et al., 2017), a population of policy-making actors with government organizations as a prominent example (Asefi et al., 2020; Dubina, 2015; Tie & Lei, 2014; Rabelo &



Bernus, 2015; Iyawa et al., 2019), and a population of civil actors with NGOs as a prominent example (Dubina, 2015; Rabelo & Bernus, 2015; Talmar, 2020).

3- Innovation community: Regarding the source domain, the community's focus is on the interaction among a diverse population of actors within the food network. Therefore, from a metaphorical perspective, an innovation community can be defined as a group of diverse actors who interact with each other, resulting in the creation of a value network and the collaborative generation of innovation. This mapping of the innovation community metaphor differs from Shaw and Allen's (2018), According to Shaw and Allen (2018), the difference between the community lens and the ecosystem lens lies in their respective emphases. The community lens focuses on the integration of business models, while the ecosystem lens emphasizes the flow of resources and services, among other factors. But the flow of resources involves multiple levels of interaction among diverse actors within a community. On the other hand, the innovation ecosystem goes beyond the community of actors, as it encompasses not only the relationships between actors, but also the interactions between actors and their environment. Also, it is notable that in terms of the dominant metaphorical definitions, the concept of the innovation ecosystem has been simplified to that of an innovation community. As a result, significant attention is given to the actors and their relationships, particularly the concept of co-evolution and the value network (Table 7).

4-Innovation landscape: Considering the relative stability and immutability of this concept in the source domain, necessitates taking into consideration relatively stable and immutable environmental components during metaphor mapping. Therefore, from a metaphorical angle the landscape can be defined as a relatively stable environment. In other words, the innovation landscape denotes a tangible environment of the actors in innovation ecosystem in which changes occur slowly beyond the actors' will to change or exert influence. Its components are often defined at national/regional level and direct the value flow of the ecosystem through structural facilitators/constraints. The macro-geographic characteristics of a region (natural, economic, and political) (for example Asefi et al. (2020); Bushueva et al. (2017)); the political structure (for example Asefi et al. (2020)); and the economic condition and macro competitive environment (for example Asefi et al. (2020); Talmar (2020)) are exemplar instance



of this metaphor. Shaw & Allen (2018) use the landscape metaphor to explain the limiters and facilitators of the flow of resources, services, etc., such as the physical, cultural, and legal condition of a smart city.

- 5- Innovation biome: Considering the metaphorical background, Shaw and Allen (2018) argue that the term "biome" can be used interchangeably with cultural, regulatory, and tax support climates in specific regions. Extrapolating from Shaw and Allen's (2018) study, the biome can be metaphorically defined as the institutional environment that governs the ecosystem. This environment can be supportive or non-supportive and it determines the rules of the game, resulting in a homogeneous diversity of actors. As the innovation landscape directly influences it, the scope of innovation is defined regionally or nationally. Both formal rules (e.g., Rabelo & Bernus, 2015; Iyawa et al., 2019) and informal rules, such as culture, values, principles, and freedom (e.g., Asefi et al., 2020; Dubina, 2015; Rabelo & Bernus, 2015; Iyawa et al., 2019; Engler & Kusiak, 2011), have been mentioned in the literature.
- 6- Innovation ecotone: Considering the metaphorical background, Ghazinoori et al. (2021) define an ecotone as a flexible boundary between the knowledge ecosystem and the business ecosystem, characterized by a high exchange of ideas. The quality of this exchange is enhanced by greater diversity. By developing Ghazinoori et al.'s (2021) metaphorical idea and as diversity and distinctiveness of species is the distinguishing feature of this concept in the source domain, the innovation ecotone is where the landscape of the ecosystem gradually fades, which is conducive to the emergence of the borderline actors. Borderline actors are actors who, given the fluidity of their role and the variety of examples, can be placed/located in many of the populations inside or outside of the ecosystem. The keystone actor (for example Dubina (2015); Battistoni and Barbero (2020); Adner (2017); Engler and Kusiak (2011)), investors (for example Dubina (2015); Tie and Lei (2014); Rabelo and Bernus (2015)) and individual(s) (for example Talmar et al. (2020)) are exemplar instance of this metaphor. In this study, "individuals" refers to those who act as champions in the ecosystem and are willing to develop its innovation for personal reasons (Dedehayir et al., 2017).

Based on the provided definitions and cross-relationships between ecological concepts and innovation, the metaphorical mapping of innovation ecosystems



can be presented as Figure 5. As a tool, developed framework enables innovation policymakers to make decisions based on the dynamics of actors and environment with based on an ecological perspective. It provides a comprehensive understanding of the various aspects of innovation ecosystems, including the actors involved, the environment in which they operate, and the relationships between these elements in the context of innovation policy making. Our results suggest that when defining the innovation ecosystem, it is important to consider the conceptual network of this metaphor, particularly the six hierarchical layers. This consideration will lead to a more precise understanding of the dynamics of the relationships between innovation actors and their environment, viewed through the lens of ecology. Consequently, policymakers should not limit their governance to the recommendations provided by the current popular literature on ecosystems. Instead, they should also devote equal attention to the various dimensions of innovation ecosystems, including actors, environment, and relationships.

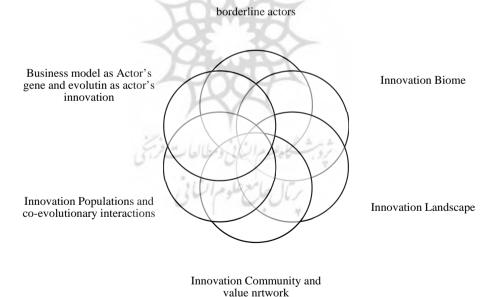


Figure 5. Metaphorical dimensions of Innovation ecosystem

Additionally, future research could explore the expansion of the metaphorical concepts presented in this study to gain a more comprehensive understanding of the metaphorical perspective of the innovation ecosystem. For example:



**Eco-innovation typology:** Eco-innovation typology: Future research could focus on the ecological classification of actor-level innovations. To explain, the key point in extrapolating the metaphors of actor-level innovation is that these innovations do not function independently. Instead, they emerge as a result of a dynamic combination with each other in the form of the following four metaphorical types of innovation (Table 8): active innovation (the combination of mutation and predictable variation-selection-retention conditions), recombinant innovation (the combination of migration and directed change in variation-selection-retention conditions), imposed innovation (the combination of mutation and random variation-selection-retention conditions).

Table 8. Ecological Typology of Innovation (at Actor Level)

**Co-evolution:** Future research could focus on the co-evolutionary relationship between innovation actors, particularly keystone actors, and its impact on ecosystem-level innovations. To explain this, each actor-level innovation, within the network structure of the innovation ecosystem, has the ability to change the business model of the interacting actors (co-evolution) and spread throughout the ecosystem in a domino-like fashion. In terms of creating a sustainable value network, it ultimately leads to ecosystem-level innovation (Figure 12). The more evolved an actor is, with multiple and distinct relationships, the greater influence it will have on the formation of the final innovation of ecosystems. For example, the evolution and co-evolution of the leader in the innovation ecosystem (which is referred to as keystone companies or hubs in the existing literature) is of vital significance to the formation of the value network and innovation within the ecosystem.

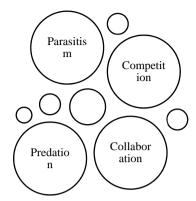


Figure 8. Keystone co-evolutionary intractions

Innovation Biosphere: Future research could focus on the global innovation ecosystem using the biosphere metaphor. In ecology, the biosphere refers to all the actual or potential habitable areas on the planet that support life or have the potential to support life (Levin, 1998). Given the broad scope of this concept in the target domain, which encompasses almost the entire globe, a universal metaphorical mapping is necessary. Therefore, from a metaphorical perspective, the biosphere of innovation can be seen as a macro (hyper) ecosystem that comprises innovation ecosystems that are interconnected and relevant to the ecosystems being studied. We encourage further research to take into consideration the metaphorical aspects of this concept and to explore the relationships between innovation ecosystems in this context.

**Public sector innovation ecosystem:** Future research could focus on extending the metaphorical ideas of this study to the public sector. To explain this, although the concept of an innovation ecosystem has not been explicitly discussed in the public sector literature, the transition from New Public Management (NPM) to New Public Governance (NPG) in public management literature suggests that the solution to the lack of innovation in the public sector lies in inter-organizational relationships. In fact, the main premise of NPG, which draws inspiration from recent theories of private sector innovation (Lundvall, 1992; Freeman, 1990; Edquist, 1997) and collaborative governance (Hartley, 2005; Ansell and Gash, 2008), is to focus on collaborative innovation in the public sector. An important example of this is the innovation ecosystem. Based on the ecosystem as a structural approach



(Adner, 2016), the formation of an innovation ecosystem necessitates designing and modeling. The metaphorical ideas presented in this study can be utilized as a new tool for public governance in the public sector, by taking into account the contrived constructs. However, this suggestion has its limitations. First, the public sector ecosystem is citizen-oriented instead of customer/user-oriented because it aims to realize collective interests and the public will (Fuglsang & Rønning, 2014). Therefore, the use of metaphors proposed in this research requires attention to public values. Especially regarding metaphors such as predators and prey's mutual competition. Second, it does not provide or guarantee ethical and equal treatment of its citizens. Thus, further work is needed to improve the model and any practices related to it (Rantanen et al., 2019).

The Research Framework Exploration: Furthermore, future research could also concentrate on implementing and validating the ecological framework presented in this study. Not only qualitative exploratory research, but also early quantitative studies, would facilitate the development of this framework by offering recommendations to policymakers. It would be advantageous to consider both different regions and industries, as well as different levels of analysis. Taking a multilevel perspective into consideration could provide more insights into the perceptions of various actors within the ecosystem. Therefore, new research questions will be raised: How can the framework be implemented based on quantitative measurements?

This paper has some limitations, with the most significant one being the selection of only peer-reviewed articles written in English. Accordingly, we suggest conducting further research to examine additional databases, non-article sources, and materials written in languages other than English.

#### References

- Adner, R., & Kapoor, R. (2016). Innovation ecosystems and the pace of substitution: Reexamining technology S-curves. *Strategic Management Journal*, 37(4), 625-648.
- Adner, R. (2017). Ecosystem as structure: An actionable construct for strategy. Journal of management, 43(1), 39-58.
- Adner, R. (2006). Match your innovation strategy to your innovation ecosystem. Harvard business review, 84(4), 98.



- Adner, R. (2013). The wide lens: What successful innovators see that others miss. Penguin.
- Allen, T. F., Shaw, D., Allen, P. C., & Spohrerin, J. (2013). Insights into the relationship between products and services coming from biology. Systems Research and Behavioral Science, 30(5), 570-579.
- Allen, T. F., & Hoekstra, T. W. (2015). Toward a unified ecology. Columbia University Press.
- Ansell, C., & Gash, A. (2008). Collaborative governance in theory and practice. *Journal of public administration research and theory*, 18(4), 543-571.
- Asefi, Sedigheh, David Nunes Resende, and Marlene Paula Castro Amorim. "Modeling a successful innovation ecosystem toward a sustainable community: The I-Reef (a review study)." *Energy Reports* 6 (2020): 593-598.
- Attrill, M. J., & Rundle, S. D. (2002). Ecotone or ecocline: ecological boundaries in estuaries. Estuarine, Coastal and Shelf Science, 55(6), 929-936.
- Autio, E., & Thomas, L. (2014). Innovation ecosystems (pp. 204-288). The Oxford handbook of innovation management.
- Ballard, W. (2011). Predator–prey relationships. In Biology and management of white-tailed deer (pp. 264-299). CRC Press.
- Battistoni, C., & Barbero, S. (2020). Design of an ecosystem to foster systemic ecoinnovation: Systemic design for autopoietic local economies. FormAkademisk, 13(2).
- Bomtempo, J. V., Alves, F. C., & de Almeida Oroski, F. (2017). Developing new platform chemicals: what is required for a new bio-based molecule to become a platform chemical in the bioeconomy?. Faraday discussions, 202, 213-225.
- Bowman, W. D., Sally, D. H., and Michael Lee Cain. (2021). Ecology.
- Breslin, D., Kask, J., Schlaile, M., & Abatecola, G. (2021). Developing a coevolutionary account of innovation ecosystems. Industrial Marketing Management, 98, 59-68.
- Bronstein, J. L. (Ed.). (2015). Mutualism. Oxford University Press.
- Brusoni, S., & Prencipe, A. (2013). The organization of innovation in ecosystems: Problem framing, problem solving, and patterns of coupling. In Collaboration and competition in business ecosystems (pp. 167-194). Emerald Group Publishing Limited.
- Bushueva, M. A., Masyuk, N. N., Bragina, Z. V., Petrukhin, A. B., & Grishanova, O. A. (2017). Representation of the business model of textile cluster as an innovating network ecosystem.
- Campbell, S., Benita, S., Coates, E., Davies, P., & Penn, G. (2007). Analysis for policy: Evidence-based policy in practice. Government Social Research Unit.
- Catanzaro, M. (1988). Using qualitative analytical techniques. Nursing research: Theory and practice, 437, 456.



- Clarysse, B., Wright, M., Bruneel, J., & Mahajan, A. (2014). Creating value in ecosystems: Crossing the chasm between knowledge and business ecosystems. Research policy, 43(7), 1164-1176.
- Connell, J. H. (1980). Diversity and the coevolution of competitors, or the ghost of competition past. Oikos, 131-138.
- Cornelissen, J. P. (2004). What are we playing at? Theatre, organization, and the use of metaphor. Organization Studies, 25(5), 705-726.
- Dedehayir, Ozgur, Saku J. Mäkinen, and J. Roland Ortt. "Roles during innovation ecosystem genesis: A literature review." *Technological Forecasting and Social Change* 136 (2018): 18-29.
- Dubina, I. N. (2015). A business simulation game as an approach to model an innovation ecosystem. 65go, 318.
- Edquist, C., & Hommen, L. (1999). Systems of innovation: theory and policy for the demand side. *Technology in society*, *21*(1), 63-79.
- Elo, S., & Kyngäs, H. (2008). The qualitative content analysis process. *Journal of advanced nursing*, 62(1), 107-115.
- Engler, J., & Kusiak, A. (2011). Modeling an innovation ecosystem with adaptive agents. International journal of innovation science, 3(2), 55-68.
- Eppler, M. J., & Platts, K. W. (2009). Visual strategizing: the systematic use of visualization in the strategic-planning process. Long Range Planning, 42(1), 42-74.
- Freeman, C. (1990). The economics of innovation. Edward Elgar Publishing.
- Fuglsang, L., & Rønning, R. (2014). Introduction: Framing innovation in public service sectors: A contextual approach. In *Framing innovation in public service sectors* (pp. 1-17). Routledge.
- Futuyma, D. J., & Kirkpatrick, M. (2013). Evolution. Sunderland, MA.
- Ghazinoory, S., Phillips, F., Afshari-Mofrad, M., & Bigdelou, N. (2021). Innovation lives in ecotones, not ecosystems. Journal of Business Research, 135, 572-580.
- Gobble, M. M. (2014). Charting the innovation ecosystem. Research-technology management, 57(4), 55-59.
- Goldstein, P. Z., Desalle, R., Amato, G., & Vogler, A. P. (2000). Conservation genetics at the species boundary. Conservation biology, 14(1), 120-131.
- Granstrand, O., & Holgersson, M. (2020). Innovation ecosystems: A conceptual review and a new definition. Technovation, 90, 102098.
- Greenhalgh, T., Robert, G., Macfarlane, F., Bate, P., Kyriakidou, O., & Peacock, R. (2005). Storylines of research in diffusion of innovation: a meta-narrative approach to systematic review. Social science & medicine, 61(2), 417-430.



- Guba, E. G. (1981). Criteria for assessing the trustworthiness of naturalistic inquiries. Ectj, 29(2), 75-91.
- Hall, B., & Hallgrímsson, B. (2008). Strickberger's evolution. Jones & Bartlett Learning.
- Hartley, J. (2005). Innovation in governance and public services: Past and present. Public money and management, 25(1), 27-34.
- Hsieh, H. F., & Shannon, S. E. (2005). Three approaches to qualitative content analysis. Qualitative health research, 15(9), 1277-1288.
- lansiti, M., & Levien, R. (2004). Strategy as ecology. Harvard business review, 82(3), 68-78.
- Iyawa, G. E., Herselman, M., & Botha, A. (2019, September). Building a digital health innovation ecosystem framework through design science research. In 2019 Conference on Next Generation Computing Applications (NextComp) (pp. 1-6). IEEE.Jackson, Deborah J. "What is an innovation ecosystem." National science foundation 1, no. 2 (2011): 1-13.
- Lakoff, G., & Johnson, M. (2008). Metaphors we live by. University of Chicago press.
- Levin, S. A. (1998). Ecosystems and the biosphere as complex adaptive systems. Ecosystems, 1, 431-436.
- Lewontin, R. C. (1970). The units of selection. Annual review of ecology and systematics, 1(1), 1-18.
- Lincoln, Y. S., & Guba, E. G. (1985). Naturalistic inquiry. Sage.
- Lundvall, B. Å. (1992). User-producer relationships, national systems of innovation and internationalization. National systems of innovation.
- Marshall, C., & Rossman, G. B. (2014). Designing qualitative research. Sage publications.
- McGinley, S., Wei, W., Zhang, L., & Zheng, Y. (2021). The state of qualitative research in hospitality: A 5-year review 2014 to 2019. Cornell Hospitality Quarterly, 62(1), 8-20.
- Mercier-Laurent, E. (2015). The innovation biosphere: Planet and brains in the digital era. John Wiley & Sons.
- Morgan, G. (1980). Paradigms, metaphors, and puzzle solving in organization theory. Administrative science quarterly, 605-622.
- Morjan, C. L., & Rieseberg, L. H. (2004). How species evolve collectively: implications of gene flow and selection for the spread of advantageous alleles. Molecular ecology, 13(6), 1341-1356.
- Nambisan, S., & Baron, R. A. (2013). Entrepreneurship in innovation ecosystems: Entrepreneurs' self–regulatory processes and their implications for new venture success. Entrepreneurship theory and practice, 37(5), 1071-1097.
- Odum, E. P., and Gary W. B. (1971). Fundamentals of ecology. Philadelphia: Saunders.



- Oksanen, K., & Hautamäki, A. (2014). Transforming regions into innovation ecosystems: A model for renewing local industrial structures. The Innovation Journal, 19(2), 1.
- Pawson, R. (2002). Evidence-based policy: The promise of realist syntheses. Evaluation, 8(3), 340-358.
- Petticrew, M. (2003). Why certain systematic reviews reach uncertain conclusions. Bmj, 326(7392), 756-758.
- Polit, D. F., & Beck, C. T. (2004). Nursing research: Principles and methods. Lippincott Williams & Wilkins.
- Rabelo, R. J., & Bernus, P. (2015). A holistic model of building innovation ecosystems. Ifac-Papersonline, 48(3), 2250-2257.
- Rantanen, M. M., Koskinen, J., & Hyrynsalmi, S. (2019, May). E-government ecosystem: A new view to explain complex phenomenon. In 2019 42nd International Convention on Information and Communication Technology, Electronics and Microelectronics (MIPRO) (pp. 1408-1413). IEEE.
- Ritala, P., & Almpanopoulou, A. (2017). In defense of 'eco'in innovation ecosystem. Technovation, 60, 39-42.
- Romme, G. (2016). The quest for professionalism: The case of management and entrepreneurship. Oxford University Press.
- Rubens, N., Still, K., Huhtamäki, J., & Russell, M. G. (2011). A Network Analysis of Investment Firms as Resource Routers in Chinese Innovation Ecosystem. J. Softw., 6(9), 1737-1745.
- Sandelowski, M. (1995). Qualitative analysis: What it is and how to begin. Research in nursing & health, 18(4), 371-375.
- Sanderson, I. (2002). Evaluation, policy learning and evidence-based policy making. Public administration, 80(1), 1-22.
- Scaringella, L., & Radziwon, A. (2018). Innovation, entrepreneurial, knowledge, and business ecosystems: Old wine in new bottles? Technological Forecasting and Social Change, 136, 59-87.
- Scozzi, B., Bellantuono, N., & Pontrandolfo, P. (2017). Managing open innovation in urban labs. Group Decision and Negotiation, 26, 857-874
- Shaw, D. R., & Allen, T. (2018). Studying innovation ecosystems using ecology theory. Technological Forecasting and Social Change, 136, 88-102.
- Shenton, A. K. (2004). Strategies for ensuring trustworthiness in qualitative research projects. Education for information, 22(2), 63-75.
- Spee, A. P., & Jarzabkowski, P. (2009). Strategy tools as boundary objects. Strategic organization, 7(2), 223-232.



- Star, S. L., & Griesemer, J. R. (1989). Institutional ecology, translations and boundary objects: Amateurs and professionals in Berkeley's Museum of Vertebrate Zoology, 1907-39. *Social studies of science*, *19*(3), 387-420.
- Sutcliffe, S. (2005). Evidence-Based Policymaking: What is it? How does it work? What relevance for developing countries? *Overseas Development Institute*, 1-10.
- Talmar, M., Walrave, B., Podoynitsyna, K. S., Holmström, J., & Romme, A. G. L. (2020). Mapping, analyzing and designing innovation ecosystems: The Ecosystem Pie Model. Long Range Planning, 53(4), 101850.
- Tamayo-Orbegozo, U., Vicente-Molina, M. A., & Villarreal-Larrinaga, O. (2017). Ecoinnovation strategic model. A multiple-case study from a highly eco-innovative European region. Journal of Cleaner Production, 142, 1347-1367.
- orfing, J. (2012). Interactive governance: Advancing the paradigm. Oxford University Press, USA.
- Tranfield, D., Denyer, D., & Smart, P. (2003). Towards a methodology for developing evidence-informed management knowledge by means of systematic review. *British journal of management*, 14(3), 207-222.
- Veit, W., & Ney, M. (2021). Metaphors in arts and science. European Journal for Philosophy of Science, 11(2), 44.
- Wade, M. J. (2007). The co-evolutionary genetics of ecological communities. Nature Reviews Genetics, 8(3), 185-195.
- Walrave, B., Talmar, M., Podoynitsyna, K. S., Romme, A. G. L., & Verbong, G. P. (2018). A multi-level perspective on innovation ecosystems for path-breaking innovation. Technological forecasting and social change, 136, 103-113.
- Webster, J., & Watson, R. T. (2002). Analyzing the past to prepare for the future: Writing a literature review. MIS quarterly, xiii-xxiii.
- Wei, T., & Lei, L. (2014, May). A Multi-Agent System Model Framework of Regional Technology Innovation Ecosystem. In International Conference on Logistics Engineering, Management and Computer Science (LEMCS 2014) (pp. 1057-1060). Atlantis Press.
- Wells, J. V., & Richmond, M. E. (1995). Populations, metapopulations, and species populations: what are they and who should care?. Wildlife Society Bulletin, 458-462.
- Woolhouse, M. E., Webster, J. P., Domingo, E., Charlesworth, B., & Levin, B. R. (2002). Biological and biomedical implications of the co-evolution of pathogens and their hosts. Nature genetics, 32(4), 569-577.
- Wu, J., & Hobbs, R. J. (Eds.). (2007). Key topics in landscape ecology. Cambridge University Press.
- Zachos, F. E. (2016). Species concepts in biology (Vol. 801). Cham: Springer.
- Zahra, S. A., & Nambisan, S. (2012). Entrepreneurship and strategic thinking in business ecosystems. Business horizons, 55(3), 219-229.



#### Saeed Rahimi

Saeed Rahimi is a Ph.D. candidate at the Department of Management and Economics, Tarbiat Modares University (Tehran, Iran). He has received his M.S. in Executive Management from the Allameh Tabataba'i (Tehran, Iran). His research interests include innovation ecosystems design & STI policy making.



## Ali Shayan

Ali Shayan is an assistant professor of Tarbiat Modares University, Tehran, Iran. He received his Ph.D. in Tarbiat Modares University. His research focuses on STI policy-making and digital transformation. He is a consultant of several public and private organizations and collaborates with research institutes in the country. He is currently the head of managers' professional Training Department at the Center for Management Studies.



# Sepehr Ghazinoory

Sepehr Ghazinoory is a professor in the Department of Information Technology Management, Tarbiat Modares University, Tehran, Iran. He received his BSc, MSc, and PhD in Industrial Engineering from Iran University of Science and Technology (IUST). He was also policy making deputy of Iran's vice-president for S&T. He is currently consultant to different ministries and editor in chief of journal of Science and technology policy (JSTP) and editorial board of the international journal of Innovation Studies.



## **Amir Nazemi**

Amir Nazemi is an assistant professor in the National Research Institute for Science Policy (NRISP), Tehran, Iran. He received his Ph.D. in Allameh Tabataba'i (Tehran, Iran). His research focuses on Science, Technology and innovation (STI) Policy-making, Foresight and ICT policy. He was also deputy of Iran's Minister of Information and Communication Technology.