

# Iran and Global Natural

# Ges Mentrets



S.Mohammad Ali Khatibi Tabatabaei Morteza Behrouzifar, IIES

#### **Abstract**

At the outset of the third millennium, natural gas is considered the fuel of choice due to its unique features and lingering concerns about environment. Projections are indicative of a better outlook for this clean fuel in coming years.

IEA projections show that natural gas with its market share growing from 21% in 2002 to 25% in 2030 will be the second dominant fuel after oil by the third decade of the 21st century. Nevertheless, there are concerns about the stability of natural gas prices and markets and whether such natural gas projects as GTL, LNG, and natural gas pipelines are economical. Undoubtedly natural gas industry, particularly in natural gas producing countries will face serious

challenges if natural gas markets are not managed in a decent way. Therefore, cooperation between natural gas producing and consuming countries seems to be inevitable and necessary. Islamic Republic of Iran as the world's second biggest country in terms of natural gas reserves cannot ignore international energy markets' potentials for Iranian surplus natural gas exports. Thus Iran has multiplied its efforts to develop natural gas exports since the huge South Pars natural gas field was explored and consequently Iran's proven natural gas reserves increased dramatically.

European Union and South Asian countries such as India and Pakistan with negligible natural gas reserves and high gas demand are among potential profitable markets for Iran's natural gas.

It is projected that natural gas demand in India as the second most populated country in the world will encounter a dramatic growth rate. New power plant, petrochemicals, and other industrial projects contribute in large measure to natural gas demand growth in India. Therefore the most reasonable and cost-effective solution for India will be the import of natural gas by means of an interstate pipeline to meet its increasing domestic demand. As a result, a proposal for transmission of Iran's natural gas through Pakistan to India was put forward.

European Union is projected to face a considerable shortfall in its domestic natural gas production which can be a good opportunity for Iran to find a niche in this big market. The PersianGulf states are also considered prospective markets for Iran's natural gas.

Natural gas prices have recently grown considerably in international markets. The US markets is believed to play a leading role in recent developments. European markets are also predicted to follow the example of the US market experiencing a rapid growth of natural gas prices. However, Asian markets will be affected by the developments with a time lag.

Islamic Republic of Iran, located on a land separating two hydrocarbon-rich regions of the Caspian Sea and the Persian Gulf is of much importance from geopolitical point of view.

More than 70% of the world's proven natural gas reserves are located in the Persian Gulf and FSU region. Such countries as Russia, Iran, and Qatar hold more 55% of the world's natural gas reserves. In 2004, total recoverable natural gas reserves in the

region was estimated at 130 TCM which is indicative of the crucial role of the region in providing energy for the world due to the outlook for the share of natural gas in global energy mix at present and future.

Although in many regions, especially in the North Sea, natural gas reservoirs are mature, most of the gas fields in the region are at the beginning stages of production and the R/P ratio in the region is 130 years which is much higher than global standard of 67 years.

There are comprehensive plans pursued by Iran to develop domestic consumption of natural gas considering such factors as Iran's geographical and climate diversity, the government's policies regarding natural gas replacement, a need to gas injection into oil fields, necessity of developing petrochemicals industries, and increasing need to development of power plants. However, Iran with the second larges gas reserves in world cannot ignore global natural gas markets.

#### **Natural Gas Demand Outlook**

Natural gas demand will experience an annual growth rate of 2.3% by 2030. The major portion of this demand growth is contributed by power plants. Therefore, the share of natural gas in global energy mix will rise from 21% in 2002 to 25% in 2030.

Natural gas demand growth in India and China will be more than 5% by 2030 due to the replacement of natural gas for coal in power plants. Therefore, share of developing Asian countries in global demand for natural gas will rise to 14% in 2030 from 8% in 2002.

It is projected that power generating sector in

World Natural Gas Primary Demand (bcm)

	2002	2010	2026	2030	2002-20305
OECD North America	759	866	7602	7.700	1.3
OECD Europe	491	585	705	ND7	1.8
OECD Pacific	150	173	216	246	2.3
OECD	1380	1624	1924	2154	1.6
Raccio	415	473	332	624	1.5
Other Transition remunits	220	254	311	360	1.8
Transition remandes	635	728	862	984	1.6
Clime	36	30	107	137	5.4
Indonesia	.16	3.1	7.5	9,7	3.5
India	28	45	78	110	5.0
Other Asia	149	166	242	313	3,8
Brazil	13	20	38	64	5.N
Other Latin America	80	730	197	272	4.1
Africa	-69	102	121	276	5.1
Middle East	2/9	290	405	470	2.8
Developing Countries	597	864	1307	1753	3,0
World -	2822	3225	4101	4900	23
European Union	471	576	684	784	J.K

developed countries will play a key role in the growth of natural gas demand. Power generating sector is predicted to contribute 59% of natural gas growth by 2030 so the share of this sector will grow from 36% in 2002 to 40% in 2030. It is worth mentioning that the annual growth rate of global demand for natural gas averaged 2.5% in 1990-2002.

## World's Conventional **Natural Gas Reserves**

Conventional natural gas reserves in the world were estimated at some 180 TCM by 2004 which has doubled for last 20 years. This volume of reserves will provide the global demand for next 66 years. If the growth rate of global demand for natural gas is supposed to be 2.3% per year, these reserves are able to meet the global demand for natural gas at most for next 40 years. Russia, Iran, and Qatar hold some 55% of conventional proven natural gas reserves in the world.

Figure 1-World's Natural Gas Reserves (2004)


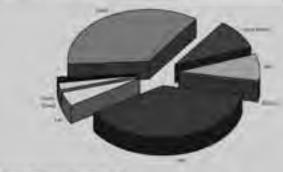


Figure 2-The Middle East Natural Gas Reserves (2004)



Unexplored natural gas reserves in the world are estimated at 147 TCM, some 75% of which are nonassociated gas reserves and remaining 25% of which includes associated gas reserves.

## Natural Gas Production Global Outlook

The future of regional production of natural gas depends to a great extent on the capacity of the reserves in the region and production costs. A majority of huge natural gas reserves are located in areas far from major natural gas markets.

It is projected that natural gas production by such Russia, CIS, and the Middle East countries grow more than the production in other countries. However natural gas production in Africa and South America will face a higher growth rate.

In some areas, production costs are very low. For example in Iran's South Pars gas field; the revenues from the sale of condensates will cover a major part of production costs.

Annual production capacity growth in the third decade will reach 320 BCM. One fourth of this growth will occur in North America where most of the fields are mature and natural decline in higher than other regions. Major portion of the growth in production capacity will be materialized in the Middle East countries and Russia.

#### Natural Gas Trade

Regional trade of natural gas will grow more than three fold by 2030, that is, it will be hiked to 1265 BCM in 2030 from 417 BCM in 2002. In 2030, European Union will rely on natural gas imports to provide 80% of its consumption. North America and OECD Asian members will rank the second and third respectively in terms of domestic demand for natural gas in the corresponding period.

Natural Gas Impuri Dependence

	3(8/2		20	110	20,10	
	Bt.	Q.	No. 1	5	Bi	150
DEVD North Alternia	0	- 41	AF.	- 4	797	111
HECD Ewigo	162	34	267	44	325	AS
DECD Asia	100	188.	7.30	47	781	94
Other	0	-6.		13	42	27
Infla-		-0	79	23	44	40
Langua Line	203	49	142	460	439	- 61

The Middle East is projected to become the biggest natural gas exporter in the world by 2030. Natural gas exports from this region will increase to 304 BCM in 2030 from 30 BCM in 2002. In the meantime, LNG regional trade will grow to 250 BCM in 2010 and 680 BCM in 2030 from 150 BCM in 2002. In 2030, more than 50% of natural gas traded regionally will be in the form of LNG.

## **Investment Outlook**

A total investment of \$2.7 trillion should be made by 2030 in order to achieve desired balance of natural gas supply and demand. In other words, some \$100 billion should be spent annually on the global natural gas industries by 2030.

OECD countries will absorb half of the projected investments in natural gas industries by 2030. North America will spend one forth of the investments by 2030. In the second rank, Russia, the Caspian region, the Middle East, and African countries will absorb the investments in natural gas industries.

The Middle East will require the biggest portion of the investments in natural gas industries while CIS countries (including Russia) will absorb the greatest portion of the investments in natural gas transmission grids.

# A Summary of Iran's **Gas Export Projects**

Four contracts regarding the export of 17 BCM per year via pipeline have been finalized and signed so far. Natural gas export to Turkey started in 2001. Gas exports to Nakhjavan and the UAE will start this year. The fourth contract is on the export of natural gas to Armenia which will be operational by winter 2007. Other contracts under negotiations are as follows:

- · South: Oriental Oil Co, DUSUP, Mobadele, Raas-alKheimeh (natural gas exports to the UAE), Kuwait and Oman
  - East: Pakistan-India land pipeline project
- North and North West: Austria (natural gas export to Europe), Switzerland,

Ukraine, France, Greece, and Italy.

It is notable that the contract of natural gas export to Turkey was signed in 1996 with Botas (Turkey). Under this contract, gas exports to Turkey starts from 3 BCM and reaches the maximum amount of 10 BCM. Natural gas exports from Iran to Turkey was a turning point in commercial ties between Iran and international energy markets which is of high importance from economic, political, and long-term international relations point of view.

Studies show that Europe's demand for natural gas will outstrip the domestic supply in next two decades and natural gas imports will double. This indicates that European countries are trying to diversify their natural gas resources with the aim of maintaining the security of supply.

The Middle East countries, particularly Iran, are the most promising potential suppliers of natural gas to global markets, so they are able to play a decisive role in this most important economic region through preparing the ground for their own presence.

The South Pars gas field, which is a common field between Iran and Qatar, is the biggest non-associated gas field in the world located 100 kilometers off Iran's southern coasts. The area of this field is 9700 square kilometers. The capacity of the Iranian side of this field is estimated at some 14.2 TCM which is equal to 7% of world's total natural gas reserves and 38.6% Iran's total natural gas reserves. The amount of condensates in this field is also estimated at 18 billion beo.

South Pars, phases 11, 12, and 13 are specialized for LNG projects. To this end, NIOC has defined four separate LNG projects. Three of these projects are under way as follows:

- 1. Pars LNG: NIOC (50%), Total (30%), and Petronas (20%). This project includes 2 trains with nominal capacity of 5 million tons per year for each train which is able to consume 1.8 BCF of natural gas per day. At present a Japanese company, JGC, and a French company, Technip, are dealing with the design of the project. The share of Petronas has been recently decreased to 10% and 12% of the project was commissioned to CNPC, China.
- 2. Persian LNG: NIOC (50%), Shell (25%), Repsol (25%). This project includes two trains with nominal capacity of 8 million tons per year for each train. The natural gas feedstock of the project is equal to 2.8 BCF per day.
- 3. NIOC LNG: This project is financed by NIOC. This project includes two trains with nominal capacity of 5 million tons per year for each train. The natural gas needed for this project is 1.8 BCF per day. The design of the project has been completed. For more convenience, the project has been divided into three sections:
- First: Natural gas process and liquefaction units, utilities and loading ouflets
  - Second: LNG and LPG storage tanks
- Sulphur, LPG, LNG, and NGLs Loading docks which is in bids phase

NIOC LNG project is of greater importance since it is implemented totally by Iranian financers and expertise.

Project		Cirilian	Lated	Skiny (mc/y)	Topomeio	States of Delivery	Notes:
WINE LANG	1	/#ERDWA.A	MINI	2.4	Media Media	2,000	Sales Contract Sendind
	2	PORTAGON.	in Just Just Stantised and signed	•	India.	2000	25 Pri and errondelsh by 7.5 Pri
	1	MATERIAL STATE	CA draft report & Term should submitted by Minutesia	8.F. 2.2.	17-	10v2mre	Ar Argustament Turan thomas
	+	GENRINGSChing	Aurena de la companya	155	Chine	28/4	M Tr
		SMFEC/China	Altili signed il Ferms Obser in separations	10.	Olite	/wzwe	256 million ion (LHT) do All the
PARTS AND		TIVALA PETIVLES	Terms About Algorid & Sales contract in Kind stages		England Multirranses and Atlanta region, and Judia	IWA	25 100
	2	SEMESTRAY	MINU & CA	34	Dist	2WE	2f In
	7	/20cm	Pyelmining	-	" 1	E 7	-
	4	distrantive series	tent dept proceed and Cd agend	2	(mgs &	0	Person Sheet in James Languer
Person LAG	1	PARTY & KYSTOC		•	Made Alberta region, and facility	Halle	All Tys extraology to EF for

Brian's	Natural	Gaid	COMPTS.	VIS P	Twiffied.

Legun		Proset	Market	Line	(MCM/s)	Percent.	339	Terpe Make
	1.	Commit	Sharjish A Daded	tiden) ('mphri	·H	-19	Zymf	Apriliani sudmit Jamins
Ш	4	Propert All	(ivetal)	Company	1	-3.	Zými	Product parameter reducing to
	f	地中	-	Title State profing species sp		JK.	PMI	Prince in
	-	MANAGE.	UAE	French Admit Swings (Switzer)	JA.	ъ	Juni.	Prior in repetitions
113	3	Alies-el- Alexandi	Russ-el- Abstrack	Militi	M.	-19	Tates	Forms Sheet in temperatures
	í.	Lavair	Lavel	Forms Short ripend	-1	-25	Just	Farm Meet in
	6	(Small	Desc	Milli		25	2005	Fermi Slayt in regressions
	-	111	Patrices d India	Filmen Stant property	240	-14	litin	fooding to fooding to fooding to fooding to fooding regular
Table to	7	Alaka	Red Notice	Contract agend	h	29.	246	Operational agreement being (fraction)
	400	5	Atrenia	Company rigoral	NO.	**	Şemi	Approximate approx
	1	AHER	Forego	Termi Shirt at final stages	BCM'y	39	2000	CAPT IX requirements (applies relative product (AHBART) project

### **Natural Gas Global Developments**

International trade of natural gas started in 1964 when Algeria exported its first natural gas cargo. Today, natural gas trade has grown rapidly. Such countries as Indonesia, Algeria, Malaysia, Qatar, Australia, Brunei, Nigeria, Oman, Abu-Dhabi, Trinidad, the United States, Libya, and Egypt are among the exporters liquefied natural gas in the world. Japan with more than 50% share in total global natural gas consumption is the biggest consumer of natural gas in the world. After Japan, South Korea, France, Spain, the United States are the biggest consumers of natural gas in the order mentioned. By 2010-2020, Canada, Mexico, and especially the United States will become the biggest consumers of LNG in the world since demand for natural gas is increasing in North America and these countries are not able to meet the increasing domestic demand.

LNG spot trade which started from 1992 currently

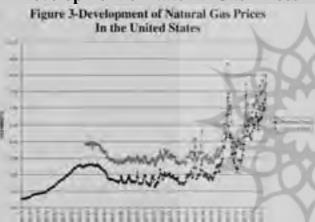
accounts for some 4% of LNG market. Expansion of spot sales, particularly LNG cargoes to distant markets which started from 1993 will lead to a change in LNG trade.

There were only three LNG trade markets in the world before, namely, Asia-Pacific, the United States, and Europe with totally independent pricing mechanisms however at present. LNG trade is developed dramatically particularly trading LNG batches over long distances.

Liberalizing policies in EU markets of natural gas will result in the improved economy of short-term plans of supplying LNG to this region. Although in 1999, some 12% of total imported natural gas and 6% of total natural gas demand in Europe was provided by LNG, the LNG will play a stronger role considering EU plans to move to open markets. LNG prices in European markets should competitive. In any open market, they are competitive prices and relative advantages which determine the position and share of energy carriers. Therefore, if LNG is willing to increase its own share in the market, its commercial advantages should compete with those of pipeline natural gas.

In Atlantic region, the outlook for LNG is better. There is a good capacity in the United States for the development of LNG trade due to increasing demand for natural gas in this country. LNG markets are acting more freely so that some analysts believe that an LNG factory should not supply for a specific terminal as it was usual in 1970's, but it should adopt a more flexible outlook. It seems that huge markets will welcome LNG since previous long term contracts are to expire and new terminals become operational in India and China.

## **Development of Natural Gas Prices**



A survey of natural gas prices in major markets, particularly in the US market which is one the most liberalized markets in the world indicates that well head prices of natural gas in the United States rose from 53 cents per million Btu in 1976 to \$7.48/mBtu in August 2005 which is indicative of a growth rate of 1300% in less than three decades. A review of the prices in major US markets shows that in some cases due to natural disasters or rapid temperature changes natural gas prices in some markets rose to \$30/mBtu. Or for example, London market spot prices of natural gas have recently reached some \$20/mBtu which is a red alert for these markets. If these countries do not take serious actions to build and optimize natural gas transmission, distribution, and storage infrastructures, major natural gas markets will encounter serious crises.

Considering the low prices of natural gas in the past, consumers tried to replace oil with natural gas. But with the rising natural gas prices this trend may be reversed. Recent fuel oil prices might be a harbinger of this reversed trend.

#### Conclusions

At the outset of the third millennium, natural gas is considered the fuel of choice due to its unique features and lingering concerns about environment. Projections are indicative of a better out look for this clean fuel in coming years.

IEA projections show that natural gas with its market share growing from 21% in 2002 to 25% in 2030 will be the second dominant fuel after oil by the third decade of the 21 century. Nevertheless, there are concerns about the stability of natural gas prices and markets and whether such natural gas projects as GTL, LNG, and natural gas pipelines are economical. Undoubtedly natural gas industry, particularly in natural gas producing countries will face serious challenges if natural gas markets are not managed in a decent way. Therefore, cooperation between natural gas producing and consuming countries seems to be inevitable and necessary.

Islamic Republic of Iran as the world's second biggest country in terms of natural gas reserves cannot ignore international energy markets' potentials for Iranian surplus natural gas exports. Thus Iran has increased its efforts to develop natural gas exports since the huge South Pars natural gas field was explored and consequently Iran's proven natural gas reserves increased dramatically.

European Union and South Asian countries such as India and Pakistan with negligible natural gas reserves and high natural gas demand are among potential markets for Iran's natural gas. European Union is projected to face a considerable shortfall in its domestic natural gas production which can be a good opportunity for Iran to find a niche in this big market. The Persian Gulf states are also considered prospective markets for Iran's natural gas. Based on Iran's 2015 outlook, the country should become the third biggest natural gas producer in the world with 10% share of global natural gas trade, therefore the production should increase to 900 MCM per day.

Natural gas prices have recently grown considerably in international markets. The US markets is believed to play a leading role in recent developments. European markets are also predicted to follow the example of the US market experiencing a rapid growth of natural gas prices. However, Asian markets will be affected by the developments with a time lag.

