

Received 23 Sep 2016, Accepted 11 Dec 2016

# A study on the Perceptions and Expectations of Flexible Urban Spaces in Iran Using gap Analysis Model

Ahmad Esteghlal-PhD student in Urban Planning, Department of Urbanism, Science and Research Branch, Islamic Azad University, Tehran, Iran

Mahyar Ardeshiri<sup>1</sup>-Urban Planning Ph.D., assistant professor in the Department of Urbanism, Beiza Unit, Islamic Azad University, Beiza, Iran

Iraj E'tesam-PhD in Architecture and Urban Planning, Department of Architecture, Science and Research Branch, Islamic Azad University, Tehran, Iran

#### **Abstract**

Human is a compatible creature with the ability to grow the modern knowledge and new patterns of activity. Social pressures and cultural norms could affect formation of behavioral patterns and attitudes of urban planners. However, the framework is not static and could be changed over the time and the urban planners are responsible for controlling, conducting and evaluating the reflection of these changes and playing role in their formation. It should be noted that with such speed of changes in the current cities, realization of a degree of flexibility if required and the future prospects could clear flexible and creative cities as the contexts for economic, social and cultural development of societies and urban spaces could be important sites to meet needs of citizens and formation of social activities. Now in this study, which is a descriptive-analytical research in terms of nature, the main objective is to recognize required components in formation of flexible urban space in Iran and to measure the perceptions and expectations of flexible urban spaces in Iran. It should be mentioned that achievement of these spaces with flexibility capabilities needs firstly some preconditions including accessibility, diversity and readability. In this regard, at the first, qualitative data are collected using library method and the literature is reviewed to identify the most important components involved in formation of flexible urban space and then, the data are measured in frame of Delphi Method. Then, to clear the differences between expectations and perceptions, a questionnaire is used for paired mean comparison of components. Due to the difference between the existing and expected conditions, this issue was confirmed. Finally, for better understanding of the difference and using the gap scatter plot, relevant factors of physical system and energy were placed in the part of balanced and fixed factors, factors related to spatial and functional system and meeting needs of citizens as the problem and relevant factors of formation process and role of citizens in growth balance were observed.

**Key Words:** flexibility, Iran Urban Spaces, flexible space component, Gap Analysis Model

#### Introduction

Urban space at the current age is not only a product, but also it could be formed in interaction with a society with main features including dynamicity. Change in nature of needs and role of audiences at the space and formation of new behavioral patterns could lead to need to change in urban space (Leach, 2003, 384). Therefore, an essential today is paying attention to this issue that how the changes of the current age could be adapted with human needs and trends for creation of urban spaces and provide potential environment for behavior and lifestyle in the contemporary people through creating a collection of capabilities in a special situation (Lang, 2011, 116). Todays' people need interaction with others and the space they face and not necessarily having forcible and strict behavior in this place (Bennett, 2007, 86).

Therefore, with such challenging changes at the current cities, realization of a degree of flexibility is essential and the future prospects could clear flexible cities as contexts for development of societies and urban spaces, elements to provide conditions to meet needs of citizens and formation of social activities at the cities. According to importance of this issue, the rest of research has tried to identify the components of a flexible urban space and use Gap Analysis model to measure the perceptions and expectations of these urban spaces in Iran.

Methodology

In terms of nature, this study is a descriptiveanalytical research. In this type of research, the main purpose is collecting patterns and ideas to find deep understanding of this issue. For this purpose, a mixed approach is used with the aim of combining qualitative and quantitative methods to achieve appropriate method to realize research objectives. In this regard, at the first, the relevant literature is reviewed using library method and the most important factors affecting creation of flexible urban space (32 items) are extracted. Then, in frame of Delphi method and using questionnaire, the items were measured and ranked in 3 steps and based on Snowball Method with statistical sample consist of 26 experts in field of urbanization and urban planning.

In factor analysis, fitness of desired factor structure is tested. According to classification of components in fundamental capabilities to create flexible urban spaces, factor analysis is used to evaluate construct validity of the research instrument. As this study should conduct the mean comparison of desired and existing situations, it is necessary to specify type of distribution of observations (normal or abnormal) and implement adequate statistical test based on that. To this end, Kolmogorov-Smirnov test is used. In this test, the H0 refers to normal statistical analysis and alternative hypothesis (H1) confirms abnormal distribution.

As data distribution in this study is normal, paired comparison parametric test is used for gap analysis. In gap analysis, using a 33-item questionnaire and sample size of 110 selected experts from all around Iran, the mean value of existing (perceptive) and ideal (expected) situations are compared and decision making is taken.

For more careful analysis, it is important to identify problematic factors in flexible urban spaces in Iran based on obtained gaps. For this purpose, scatter plot is used. The vertical axis of this plot is formed by exiting (real) status and the horizontal axis is formed by expected (desired) status dimensions with gap. This plot could specify 4 analytical sections including consolidated balance, growth balance, critical and problematic balance.

Literature review

The concept of flexibility has been considered seriously for a few years. Hence, a few integrated studies have been conducted in this filled to the date and the literature of this concept, especially emphasis on urban space, should be hardly extracted.

In Persian references, only several articles and



فصلنامه مدیریت شهری (ضمیمه لاتین) Urban Management No.46 Spring 2017

theses are existed under the titles of "flexibility and flexible housing" (Ismail Dokht, 2011) and "flexible learning environments and a model to analyze flexibility in Iran traditional housing" (Eynifar, 2003), which have mostly investigated this issue in view of architecture. eynifar has proposed a 2-D matrix of relevant concepts of flexibility in micro, middle and macro levels and has proposed a model to analyze flexibility in Iran traditional housing. However, among articles and books, the majority of works have been conducted to define and discriminate this concept. Adrian Forty (2000) in his book "Words and Buildings: A Vocabulary Of Modern Architecture", has defined flexibility as one of the 18 key words of modern architecture. Moreover, other theorists such as Rabank, Sheppard and Tone (1973 and 1974), Hertzberg (1991), Grok (1992), McKrinor (1998) and Habraken (2008) have studied different dimensions of flexibility in short and not in form of a comprehensive research. In this regard only a single study has been conducted in field of deep identification of this concept and expression of practical aspects of relevant approaches comprehensively. Schneider, Tatjana and Jeremy Till (2007) in the book "Flexible Housing" and two articles of flexible housing: opportunities and limitations (2005); flexible housing: an approach to goal (2005) has defined this concept comprehensively and has also defined relevant terms and has described designation approaches and operational ideas to achieve to flexibility in housing (Ismail Dokht, 2011, 5).

In other studies, types of flexibility (Pena and Parshall, 2012, 84) and need to make urban spaces flexible have been studied (Thompson, 2002). Over the years, some studies have been conducted in field of urban and public spaces and necessity of flexibility in these places (Gehl, 2013). Moreover, in a study under the title of "public space of urban environment", classification of flexibility is studied (TehBor Tsong, 2011).

# Concept of urban space

In a conceptual view, urban space could be considered as an organized phenomenon of information emerged in form, performance and meaning. The formation context and enhancement of social life of a society that could be an indicator of culture and the urbanization style of a civilization could be considered as the objective urban space created by combination of social relations in physical context in conceptual field and in line with required performances of society (Majedi, Mansuri and Haji Ahmadi, 2011, 263).

From functional perspective, urban space should be considered as an external space placed among the buildings. These spaces could be defined by facades and city roof (Paumier, 2004; Chau, 2000).

The position of urban spaces among the created elements at the city in different scales is underlying, so that it could be mentioned that urban space is the only unique element of the built environment at the city, which is in field of practices of engineers, architects and urban planners.

#### Achievement to high-quality urban space

In order to enhance activity level of urban space, Gehl (2004), Paumier (2004), Davies (2007) and Evans (2007) believe that 7 qualities are required to create and develop urban space including safety, comfort, inclusiveness, attractiveness, durability, good management and flexibility. It should be noted that flexibility has key role. Modern attitude to urban spaces with flexibility approach tends to define and reuse space, individuate open spaces, creation of marginalized social opportunities due to the environment and in framework of dynamic urban spaces and access networks at urban spaces (Thompson, 2002, 59).

# Concept of flexibility

Lexically, flexibility means competencies of adaptability with any situation and environment (Moein, 2008), something that is bendable (Dehkhoda, 1998, 3765) and easy changeability to fit the environment and changes in



فصلنامه مديريت شهرى (ضميمه لاتين) Urban Management No.46 Spring 2017

| Row | Author                        | Year | Title   | Results  |
|-----|-------------------------------|------|---|--|
| 1   | Ian Bentley                   | 1985 | Responsive environments   | The study introduces flexibility as one principle to achieve responsive environment and tries to realize this issue through taking some strategies and decisions.  |
| 2   | Adrian Forty                  | 2000 | Words and<br>Buildings  | In his book "Words and Buildings": modern architecture vocabulary, he has defined flexibility as one of the 18 key words of modern architecture  |
| 3   | Pena and<br>Parshall          | 2001 | Problem seeking:<br>an architectural<br>programming<br>primer                                   | Types of flexibility and need to making urban spaces flexible are investigated.  |
| 4   | Catharine<br>Ward<br>Thompson | 2002 | Urban open space in 21st century  | In this study, it has been tried to investigate something that is expected from urban open space of 21st century in individual and social view and the study has also tried to challenge urban open space in terms of democratic perspective and public accessibility.   |
| 5   | David R<br>Godschalk          | 2003 | Urban hazard mitigation: creating resilient cities  | The study introduces cities as complicated and continuous systems, which considering the existing connections in the network could result in increased resilience. Mitigation of vulnerability, increase in adaptability, participation, connection of urban networks and existing uses at the cities could be factors affecting resilience at cities. |
| 6   | Hyogo                         | 2005 | Framework for action 2005-2015: building the resilience of nations and communities to disasters | A 10-year operational framework made by UN member states and the guidelines to create flexibility, along with advancement controlling system in national level is presented.   |
| 7   | Schneider and<br>Till         | 2005 | Flexible housing:<br>the means to the<br>end  | Comprehensively, in addition to define this word<br>and relevant words, the designation approaches<br>and operational ideas to achieve to flexibility in   |
| 8   | فربهجي                        | 2005 | Flexible housing: opportunities and limits  | housing is considered.   |
| 9   |                               | 2007 | Flexible housing  | 100  |
| 10  | Amaratunga<br>and Haigh       | 2011 | Post-disaster reconstruction of the built environment: rebuilding for resilience                | Through collecting the articles and theories of various people in a complex, reconstruction of built environments after disasters for purpose of resilience are investigated and it has been found that resilience should be considered among requirements of reconstruction.  |
| 11  | TB Tsong                      | 2011 | Public spaces<br>urban environment  | In the study under the title of "public spaces urban environment", in addition to analyze flexibility, the classification of this concept is considered.   |
| 12  | Tilio et al                   | 2011 | Resilient city and<br>seismic risk: a<br>spatial multicriteria<br>approach                      | Cities have been studied from 3 aspects including natural structure, static society and public activities. Also, increase in resilience in every aspect is considered as a factor to increase resilience   |



فصلنامه مديريت شهرى (ضميمه لاتين) Urban Management No.46 Spring 2017

| 13 | Allan and  | 2012 | Resilience as a     | Resilience of cities and role of open spaces in     |
|----|------------|------|---------------------|---|
|    | Bryant     |      | framework for       | resilience against earthquake are considered and    |
|    |            |      | urbanism and        | the role of urban planning and rehabilitation       |
|    |            |      | recovery            | planning in increasing resilience is emphasized.    |
| 14 | Eckart     | 2012 | Flexible urban      | This study has shown that flexibility is a solution |
|    |            |      | drainage systems in | for deep decision making in field of urban design   |
|    |            |      | new land-use areas  | with the existence of certainty in future.          |
| 15 | Jan Gehl   | 2013 | Cities for people   | Investigations are conducted in field of urban and  |
|    |            |      |                     | public spaces and necessity of flexibility at these |
|    |            |      |                     | places.   |
| 16 | Afhami and | 2013 | Aesthetics of       | This study has investigated flexible spaces and     |
|    | Alizadeh   |      | flexible spaces     | necessity of using these spaces, along with rapid   |
|    |            |      | _                   | changes of the society.                             |
| 17 |            | 2014 | Flexibility of      | This study has used descriptive-analytical method   |
|    |            |      | housing             | and has investigated the concept of flexibility     |
|    |            |      | architecture in the | how to use it in field of population evolutions.    |
|    |            |      | age of population   | * *   |
|    |            |      | evolutions          |   |
| 18 | Eynifar AR | 2014 | A model to analyze  | Eynifar has proposed a 2-D matrix of relevant       |
|    |            |      | flexibility in Iran | concepts of flexibility in micro, middle and macro  |
|    |            |      | traditional housing | levels and has provided a model to analyze          |
|    |            |      |                     | flexibility in Iran traditional housing.            |
| 19 | UNISDR     | 2015 | Sendai framework    | Guideline to prevent new risks and reduce           |
|    |            |      | for disaster risk   | current risk of disasters leading to prevention and |
|    |            |      | reduction 2015-     | reduction of facing hazards, vulnerability and      |
|    |            |      | 2030                | increased readiness for responsiveness and          |
|    |            |      |                     | recovery and enhancement of resilience.             |

▲ Table 1. Relevant researches of flexibility, Source: author (2016)

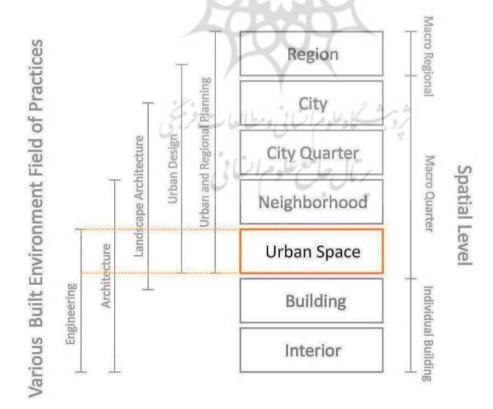


Figure 1. Position of urban space among various built environments (Moughatin, 2007; Chau, 2000)



فصلنامه مديريت شهرى (ضميمه لاتين) Urban Management No.46 Spring 2017

فصلنامه مديريت شهرى (ضميمه لاتين) Urban Management

No.46 Spring 2017

68

different situations (Mardomi and Delshad, 2010, 110). The term "flexibility" is taken from the Latin word "flexibilis" (bending and smooth) and it means lexically "capability to be changed" (Oxford Dictionaries, 2016), "capability to cope with conditions and new changes" (Merriam-Heritage Dictionary), changeability, "capability to cope with variable conditions", "capability of easy changing" (Longman English Dictionary Online, 2016) (Afhami and Alizadeh, 2013, 59). The concept of flexibility could be considered as action of a tree that is bended against wind and has returned to its original form again (Kaluza and Blecker 2005; Sennett, 2006). In short, flexibility is the ability to be yield pressure and the ability to return to the original physical form. There are various meanings for the term "flexibility" and hence, it is difficult to achieve an exact meaning in a special situation for this term (Lynch, 2002, 214). The true and exact meaning of flexibility refers to physical properties such as elasticity, yield to pressure and reconstruction of physical form (Kaluza and Blecker 2005; Sennett, 2006). However, the term flexibility could be used as a property to face ambiguities in planning and decisionmaking processes.

Saleh et al (2001) have defined flexibility as a rich and ambiguous term that is highly associated with positive features. According to these scholars, majority of authors have defined flexibility directly as the changeability in order to achieve to modern conditions, needs and functions, ability to respond to future changes or the ability to improve the future performance of a system. Exact definition of flexibility is a precondition to discriminate the concept of flexible creation and understand it. Defining the subject is required as a basis and foundation for a measurement method, which shows concept of flexibility in turn (Upton, 1994; Hocke, 2004).

### Flexible urban space

The concept of flexibility in urban fabric and space is loaned from the literature and studies on behavior of environmental system in coping with stresses and disputes caused by exterior factors (Davic and Welsh, 2004) and shows continuity of relations inside a system (Barnett, 2001, 978).

Flexibility in designation includes activities taken in relation to changeability to achieve new use and function (Afhami and Alizadeh, 2013, 59). In environmental architecture and design, the aim by the term flexibility is organization of a manmade space and changing it to achieve new conditions, needs and functions (Eynifar, 2003, 66).

An issue in field of urban spaces is to accept that these spaces should be responsive to various needs created as a result of formation of new lifestyles and existence of different cultures and values and variety of attitude and their expressions. Also, it should be noted that whether it could be trusted that what is suitable for a group in the space is not a barrier to enjoyment and meet needs of other groups. Hence, it should be accepted that urban spaces could not be considered as 19th century parks. These parks were like melting pots with the capability to melt all people from different cultures as a unit nation. However, today's needs tend to create spaces like salad bowl, in which different people and cultures could gain individual expression with various needs (Thompson, 2002, 60). According to the mentioned, the main purpose by creating flexible spaces is to create new spaces for required functions through changing spatial and physical structure and at the same time, preserving place identity.

# Requirements of achieving to flexible urban space

Undoubtedly, creation of flexible urban space with the ability to provide various options in order to meet needs of citizens needs some conditions and requirements, which could be investigated in two groups of spatial and physical requirements.

# Spatial requirements to create flexible urban spaces

#### Structural balance:

Conrad Hal Waddington (1970), English Biologist, has proposed a structural attitude in relation to systematic attitude: through planting wheat seeds, although some changes may be observed during its growing process, it has fixed identity. It means that wheat could not be changed into beet. Waddington has introduced this fixed factor as structural balance, which is responsible for preserving the identity during the changes (Eslami, 2013, 38). It should be noted that formation of structural balance as one requirement in flexible urban space and during the changes at the city could lead to preservation of space identity over the time.

#### Accessibility

Only the accessible places for the citizens could give the right to choice to meet their needs. With the interpretation, quality of accessibility - number of potential ways and routes to an environment – could be considered as axial factor to achieve flexible urban space.

#### **Diversity**

Diverse spaces are spaces with easy access, which could direct proposed options of space and the process of applying experiences

Figure 2. Stoic for protection from sun and rain (Bentley et al, 2013)

(Bentley et al, 2007, 6).

#### Readability

Citizens can take benefit of options supplying the quality when they have the ability to understand the spatial system of place and what happens there. Readability is a quality, which could provide conditions to make a space understandable (Bentley et al, 2007, 113).

Physical requirements to create flexible urban space

# Positive exterior spaces

Flexible urban space is a positive and integrated space with certain quality and limit, which could provide optimized size and appropriate form adjusted with the space function and identity (Davies, 2007).

### Multifunctional spaces and buildings

An essential issue in access to flexible urban space is formation of multifunctional spaces and buildings at this environment. The main indicators of flexible spaces could be coping ability and adaptability, which could be created in line with encompassing various functions over the time and formation of various activities in the space.

#### **Active counters**

The interaction between buildings and public spaces could be one of the most important issues considered in flexible urban space and this could be realized through creating semi-



Figure 3. place for social interactions (Bentley et al, 2013)



فصلنامه مدیریت شهری (ضمیمه لاتین) Urban Management No.46 Spring 2017




Figure 4. place for sitting and waiting (Bentley et al, 2013)

public space as passage space. These areas are formed after interaction of adjacent interior private activities and wide range of exterior activities in these edges.

# Appropriate facilities

A space to be used for different purposes should be a comfort and attractive space and provide appropriate facilities. These facilities could prevent unpleasant feelings of space in citizens and could also enrich enjoyment feelings of users.

### Capabilities of flexible urban space

In rest of the research, proposed classification of Lynch is used to provide the capabilities extracted from theoretical literature in frame of formal and process means.

#### Results

The first step in this study is identification of the most important capabilities affecting creation of flexible urban space. For this purpose, through review of theoretical framework, the major capabilities affecting creation of flexible urban space are identified. Then, the capabilities have been analyzed based on a consensus of experts using Delphi Method (table 2).

The identified capabilities as a result of review of theoretical framework were provided for a group of experts and urban senior directors across the country. According to limitations of availability of these individuals, snowball method is used to collect required data in this section. In this field, the capabilities were provided for the experts in 3 steps and they were asked to express their complementary opinions in addition to determine the significance of each capability.

According to results of Delphi, 17 capabilities in table 3 were extracted as main capabilities for formation of flexible urban spaces. Based on obtained scores by each capability, Delphi model is used to rank the capabilities.

# Factor analysis test

As the ultimate goal of this study is to analyze expectations and perceptions of flexible urban space in Iran, high amount of identified capabilities (17 items) has led to difficulty in designing and testing proposed questions. Hence, the number of these capabilities should be decreased. To this end, factor analysis is used. Factor analysis is a technique than makes it possible to reduce high amount of dependent variables in form of less amount of latent dimensions. In other words, the statistical method is responsible for finding a way to purify the existing information in several main variables and changing them into smaller factors with lowest amount of narrowing down the information.

It should be mentioned that in this test, with the confirmation of normality of observations and to use factor analysis, two primary



فصلنامه مديريت شهرى (ضميمه لاتين) Urban Management No.46 Spring 2017

tests of KMO and Bartlett are investigated. KMO and Bartlett test (table 4), with value higher than 0.5 for KMO test and sig level lower than 0.05 for Bartlett test could show usefulness of factor analysis for the existing data and competency of sampling for this test.

Moreover, for more accuracy of calculations and lack of sameness of number of questions in each capability, it has been tried to use mean values of answer of questions of each capability in estimation of total variance.

The last column of this table shows that all factors (factors 1-5) confirm 73.3% of changeability of main research variables. In other words, using these 5 factors instead of

17 capabilities could indicate same capabilities to more than 73%. The high amount could be a confirmation on this issue that using classification of items could result in more richness of the study.

Table 5 has shown the values of factors loads of conflicting items with each latent variable. For more facility, only values of loads higher than 0.5 are presented in this table. Each question should have high load in one latent variable (factor) to sow that the question is only belonged to one group. High load for more than one group is in contrary with concept of factor analysis theoretically. This is because; a question can't be considered in two factors at the same time. Moreover, each question

|              |   | Creation of non-fixed spaces (soft design)                         | (Schneider and Till 2007); (Dittoe and Porter 2007)  |
|--------------|---|--|--|
|              | aces)   | Pre-fabrication and using modular                                  | (Lynch 1984); (Siu and Wong 2015),<br>(Eghbali and Hesari, 2013)   |
|              | ole urban sp  | Providing extra capacity (storage space)                           | (Lynch 1984); (Bentley et al. 2013), (Eghbali and Hesari, 2013)  |
|              | Micro scale (components of flexible urban spaces)         | Use of diverse and flexible materials, technologies and services a | (Lynch 1984); (Durmisevic and<br>Linthorst 2000); (Reilly 2001) (Eghbali<br>and Hesari, 2013), (Afhami and<br>Alizadeh, 2012)  |
|              | эподтоэ) э  | Sustainable utilization of space                                   | (Siu and Wong, 2015)   |
|              | Micro scal  | Proportion of size and form of space and amount of flexibility     | (Bentley et al, 2013), (Eghbali and Hesari, 2013)  |
| ans          | Middle scale<br>(organization of flexible<br>urban space) | Compliance (compliance of urban space functions)                   | (Montgomery 1998); (De Toni and<br>Tonchia 2005); (Habraken 2008); (Pena<br>and Parshall 2012); (Bentley et al. 2013),<br>(Doostmohammadian et al, 2015),<br>(Lang, 20110, (Eynifar, 2003) |
| Formal means | Middle<br>(organization<br>urban space)                   | Expandability (scalability) (expandability)                        | (Malofiy 1998); (Reilly 2001); (Pena and<br>Parshall 2012); (Kakuei Ezbarami,<br>Soheili and Shirinkam Chori, 2014);<br>(Grouter, 2014); (Eynifar, 2003)                                   |



فصلنامه مديريت شهرى (ضميمه لاتين) Urban Management No.46 Spring 2017

▲ Table 2. Capabilities affecting creation of flexible urban space (extracted from the literature), Source: Esteghlal et al (2016).

مدریت شری

فصلنامه مديريت شهرى (ضميمه لاتين) Urban Management No.46 Spring 2017

| 01 1.77                                       | /T 1 400 () /TI' IZ 1 1 1 2 2 1   |  |  |
|---|---|--|--|
| Changeability                                 | (Lynch 1984); (Hitt, Keats and DeMarie 1998); (De Toni and Tonchia 2005) (Pena and Parshall 2012); (Bentley et al. 2013); (Mardomi and Delshad, 2010); (Husseini and Hajipour, 2008); (Eynifar, 2003); (Doostmohammadian et al, 2015); (Mahdabinejad et al, 2011) |  |  |
| Responsiveness (quick) to change              | (Sanchez 1995); (Golden and Powell 2000); (Hulsmann, Grapp and Li 2006); (Nadkarni and Narayanan 2007); (Siu and Wong 2015); (Eghbali and Hesari, 2013); (Afhami and Alizadeh, 2012); (Hajipour and Moradi, 2010)   |  |  |
| Convertibility                                | (Pena and Parshall 2012); (Bentley et al. 2013); (Doostmohammadian et al, 2015)   |  |  |
| Multifunctional (remove boundaries)           | (Golden and Powell 2000); (Reilly 2001); (Pena and Parshall 2012); (Bentley et al. 2013); (Siu and Wong 2015); (Mahdavinejad et al, 2011); (Asefi and garshasbi, 2011); (Borhani Darian, 2007); (Eynifar, 2003)   |  |  |
| Integration of (spatial integration)          | (Watkins, Lodge and Best 2002);<br>(Afhami and Alizadeh, 2012);<br>(Mahdavinejad et al, 2011); (Mardomi<br>and Delshad, 2010);<br>(Doostmohammadian et al, 2015)  |  |  |
| Variability                                   | (Pena and Parshall 2012); (Bentley et al. 2013); (Doostmohammadian et al, 2015); (Husseini and Hajipour, 2008); (Eynifar, 2003)   |  |  |
| Open plan design                              | (Montgomery, 1988); (Brown, Dixon and Gilham, 2014); (Mahdavinejad et al, 2011); (Mirmoghtadaei, 2011)  |  |  |
| Spatial organization (horizontal or vertical) | (Wurman 1986); (Bentley et al. 2013);<br>(Doostmohammadian et al, 2015);<br>(Mahdavinejad et al, 2011); (Husseini<br>and Hajipour, 2008)  |  |  |
| Development of communication network          | (Lynch 1984); (Bentley et al. 2013)   |  |  |

|                         | The interior development and planning of space  Sectioning the spaces (spatial separation) | (Dudek 2012); (Roberts and Stockport 2014); (Kakuei Ezbarami and Shirinkam Chori, 2014); (Bolurchi, 2014); (Husseini and Hajipour, 2008); (Doostmohammadian et al, 2015)  (Lynch 1984); (Roberts and Stockport 2014); (Eghbali and Hesari, 2013); (Mahdavinejad et al, 2011); (Habibi, 2010) |
|-------------------------|--|--|
|                         | Timing and durability of activities  | (Lynch 1984); (Wurman 1986); (Husseini and Hajipour, 2008)   |
|                         | More efficiency  | (Montgomery 1998); (Golden and<br>Powell 2000); (Doostmohammadian et<br>al, 2015)  |
| (À                      | The relationship between the internal and external environment for attracting uncertainty  | (De Toni and Tonchia 2005);<br>(Ebrahimpour Aziri, Asil Nopasand<br>and Ahmadi Saravani, 2015);<br>(Doostmohamadian et al, 2015)   |
| Macro scale (adjacency) | Meeting needs in exterior environment  | (Reilly 2001); (Pena and Parshall 2012); (Eynifar, 2003)   |
| Macro sca               | Right to choose more options to meet needs   | (Hulsmann, Grapp and Li 2006);<br>(Bentley et al. 2013); (Bolurchi, 2014);<br>(Hajipour and Moradi, 2010)  |
|                         | adequate information about the decision-making process                                     | 2 4 4  |
|                         | Controlling space ownership and transferable right to development                          | (Lynch 1984)   |
| sans                    | Training citizens to cope with changes   | (Lynch 1984)   |
| Process means           | Paying attention to microclimate and efficient use of energy                               | (Bentley et al. 2013); (Siu and Wong 2015)   |



فصلنامه مديريت شهرى (ضميمه لاتين) Urban Management No.46 Spring 2017

▲ Table 2. Capabilities affecting creation of flexible urban space (extracted from the literature), Source: Esteghlal et al (2016).

| Simultar<br>and activ | eous formation of sp<br>rity      | pace         | (Lynch 1984)   |
|-----------------------|-----------------------------------|--------------|--|
| control               | 0                                 | nore<br>pace | (Lynch 1984); (Siu and Wong 2015); (Kakuei Ezbarami, Soheili and Shirinkam Chori, 2014); (Habibi, 2010); (Mardomi and Delshad, 2010); (Doostmohammadian et al, 2015) |
|                       | experience (influence<br>conment) | e of         | (Mardomi and Delshad, 2010);<br>(Husseini and Hajipour, 2008)  |
| Human                 | relations (humanism)              |              | (Doostmohammadian et al, 2015);<br>(Mardomi and Delshad, 2010);<br>(Husseini and hajipour, 2008)   |

▲ Table 2. Capabilities affecting creation of flexible urban space (extracted from the literature), Source: Esteghlal et al (2016).



فصلنامه مديريت شهرى (ضميمه لاتين) Urban Management No.46 Spring 2017

| Capability  | Score | Rank |
|---|-------|------|
| Compliance (compliance of urban space functions)        | 4.62  | 1    |
| Changeability   | 4.36  | 2    |
| Right to choose more options to meet needs              | 4.31  | 3    |
| Considering human relations (humanism)                  | 4.29  | 4    |
| Physical and visual access                              | 4.29  | 5    |
| More efficiency and sustainable use of space            | 4.29  | 6    |
| Convertibility  | 4.23  | 7    |
| Multifunctional (remove boundaries)                     | 4.21  | 8    |
| Variability   | 4.21  | 9    |
| Simultaneous formation of space and activity            | 4.15  | 10   |
| Responsiveness (quick) to changes                       | 4.14  | 11   |
| Training citizens to cope with changes                  | 4.14  | 12   |
| Appropriate information for decision making and design  | 4.14  | 13   |
| process   |       |      |
| Meeting needs in a complex of relevant urban spaces     | 4.08  | 14   |
| Considering microclimate and optimal energy consumption | 4.07  | 15   |
| Creation of non-fixed spaces (soft design)              | 4.00  | 16   |
| Improvement of security and more control of citizens on | 4.00  | 17   |
| space (affecting the environment)                       |       |      |

▲ Table 3. Ranking capabilities to create flexible urban space using Delphi Model, Authors (2016)

| Evaluation of sampling competency based on KMO |     | 0.671   |
|--|-----|---------|
| Bartlett test                                  | X2  | 912.138 |
|  | df  | 461     |
|  | Sig | 0.039   |

▲ Table 4. KMO and Bartlett tests, Author (2016)

|         | Initial eige | envalues |            | Extracted sum of squares |          |            |
|---------|--------------|----------|------------|--------------------------|----------|------------|
| Factors | Total        | Variance | Cumulative | Total                    | Variance | Cumulative |
|         | 1 Otal       | percent  | percentage | Total                    | percent  | percentage |
| 1       | 5.882        | 34.601   | 34.601     | 5.882                    | 25.864   | 25.864     |
| 2       | 2.467        | 14.513   | 49.114     | 2.467                    | 15.106   | 40.970     |
| 3       | 1.594        | 9.378    | 58.492     | 1.594                    | 15.080   | 56.050     |
| 4       | 1.433        | 8.427    | 66.920     | 1.433                    | 8.639    | 64.689     |
| 5       | 1.086        | 6.389    | 73.309     | 1.086                    | 8.620    | 73.309     |
| 6       | .996         | 5.856    | 79.165     |                          |          |            |
| 7       | .828         | 4.868    | 84.033     |                          |          |            |
| 8       | .752         | 4.421    | 88.454     |                          |          |            |
| 9       | .670         | 3.943    | 92.397     |                          |          |            |
| 10      | .488         | 2.868    | 95.265     |                          |          |            |
| 11      | .320         | 1.883    | 97.149     |                          |          |            |
| 12      | .222         | 1.308    | 98.457     |                          |          |            |
| 13      | .153         | .898     | 99.355     |                          |          |            |
| 14      | .068         | .400     | 99.755     |                          |          |            |
| 15      | .026         | .154     | 99.908     |                          |          |            |
| 16      | .011         | .063     | 99.971     |                          |          |            |
| 17      | .005         | .029     | 100.000    |                          | /        |            |

▲ Table 8. Kolmogorov-Smirnov test in two sections of existing and desired statusesm, Author (2016)

should have high load in one factor. Hence, to modify this issue, Varimax Rotation is used. As it is clear in table 6, all questions have high load in their own group and hence, applied classification is confirmed.

5 factors obtained from table 6, according to the nature of questions and the information about the components in theoretical framework and through advice of professors, have been named as responsiveness to need, spatial and functional system, physical system, formation process and role of citizens and energy and sustainability.

# Testing normality of observations

As it was mentioned before, to determine type of statistical tests used in the research, the type of data distribution should be firstly determined. For this purpose, Kolmogorov-Smirnov test is used and the results of this test for both parts of questionnaire (existing and desired status) are presented in table 8.

According to values higher than the criterion value (0.05) for both groups, it could be mentioned that with the probability level of 95%, the existing observations have normal distribution. Accordingly, to continue the analyses,

set of parametric tests should be applied. To measure the significance of capabilities and factors, one-sample t-test is used and for gap analysis, paired sample t-test is used.

#### One-sample t-test

According to sig value in table 9, the result of t-test for all questions (q1-q33) and factors (F1-F5) in existing status shows acceptable range of capabilities in Iran and significance of all of them.

In other words, the results in table 9 show that experts have found that all capabilities and relevant factors in flexible urban space in Iran are significant. However, the strong confirmation about the identified significance can't prove that these items are in such situation that is expected. For this purpose, a test should be taken between what is perceived and what is expected (existing and desired status). In rest of paper, paired sample t-test is used to analyze this issue.

# Gap analysis test

According to confirmation of normal distribution of observations in previous test, paired t-test parametric test is applied and the results are presented in table 10.



فصلنامه مديريت شهرى (ضميمه لاتين) Urban Management No.46 Spring 2017

| Capability (factor No)              | 1     | 2     | 3     | 4     | 5     |
|-------------------------------------|-------|-------|-------|-------|-------|
| Responsiveness (4)                  | 0.734 |       |       |       |       |
| Responsiveness (14)                 | 0.611 |       |       |       |       |
| Responsiveness (15)                 | 0.808 |       |       |       |       |
| Spatial and functional system (3)   |       | 0.840 |       |       |       |
| Spatial and functional system (5)   |       | 0.643 |       |       |       |
| Spatial and functional system (6)   |       | 0.756 |       |       |       |
| Spatial and functional system (12)  |       | 0.810 |       |       |       |
| Spatial and functional system (13)  |       | 0.562 |       |       |       |
| Physical system (1)                 |       |       | 0.586 |       |       |
| Physical system (11)                |       |       | 0.652 |       |       |
| Formation process and citizens      |       |       |       | 0.604 |       |
| (7)                                 |       |       |       | 0.004 |       |
| Formation process and citizens      |       |       |       | 0.536 |       |
| (8)                                 |       |       |       | 0.550 |       |
| Formation process and citizens (10) |       |       |       | 0.658 |       |
| Formation process and citizens      | A /   |       |       |       |       |
| (16)                                |       |       |       | 0.594 |       |
| Formation process and citizens      | M     |       |       |       |       |
| (17)                                |       | 7     |       | 0.701 |       |
| Energy and sustainability (2)       | 27    | X     |       |       | 0.829 |
| Energy and sustainability (9)       | 1     |       |       |       | 0.618 |

▲ Table 6. factor load of questions in varimax rotation (total number of questions is 33 and the results of questions related to each capability is considered as mean value)

| Factor (dimension)             | Capability   |  |
|--------------------------------|--|--|
| Responsiveness to needs        | Responsiveness (quick) to changes                      |  |
| ,                              | Meeting needs in a complex of relevant urban spaces    |  |
| %                              | Right to choose more options to meet needs             |  |
| Spatial and functional system  | Changeability  |  |
| 0.5                            | Multifunctional (remove boundaries)                    |  |
| *                              | Variability  |  |
| 1201,                          | Compliance (compliance of urban space functions)       |  |
|                                | Convertibility   |  |
| Physical system                | Creation of non-fixed spaces (soft design)             |  |
|                                | Physical and visual access                             |  |
| Formation process and citizens | Appropriate information for decision making and design |  |
|                                | process  |  |
|                                | Training citizens to cope with changes                 |  |
|                                | Considering human relations (humanism)                 |  |
|                                | Simultaneous formation of space and activity           |  |
|                                | Improvement of security and more control of citizens   |  |
|                                | on the space (affecting the environment)               |  |
| Energy and sustainability      | More efficiency and sustainable use of space           |  |
| ·                              | Considering microclimate and optimal use of energy     |  |

Table 7. Classification of flexible urban space capabilities in Iran, Author (2016)



فصلنامه مديريت شهرى (ضميمه لاتين) Urban Management No.46 Spring 2017

|                      |          | Desired status | Existing status |
|----------------------|----------|----------------|-----------------|
|                      | Number   | 110            | 110             |
| No umal pa uamata ua | Mean     | 3.89936        | 3.94848         |
| Normal parameters    | SD       | 0.138994       | 0.274930        |
|                      | Absolute | 0.07           | 0.114           |
| Final difference     | Positive | 0.048          | 0.078           |
|                      | Negative | -0.070         | -0.114          |
|                      | 0.733    | 1.198          |                 |
|                      | 0.656    | 0.114          |                 |

▲ Table 6. factor load of questions in varimax rotation (total number of questions is 33 and the results of questions related to each capability is considered as mean value)

The Sig level below 0.05 in table 10 shows the gap between existing status and expected status. In other words, the values show that there is significant difference (gap) between perception and expectation of flexible urban spaces in Iran. The situation has been obtained for both mean value of all items in questionnaire (comparison 6) and factors separately (comparisons 1-5).

In other words, the results in table 9 show that as the acceptable significance (minimums) in one-sample t-test is confirmed, there is gap between what is perceived in Iran about capabilities of flexible urban spaces and what is expected in view of experts. However, naturally, the gap is not same in all fields. Therefore, for better recognition of the gaps, scatter plot is used (figure 5). In this plot, status of each capability is shown based on two desired and existing statuses.

In problematic position, evaluation of existing status is in high level; although there is no high expectation from this section. However, in opposite point, critical status is existed and the high desired status and low existing status could show perceived underdevelopment in this field. As it is illustrated in the plot, first (responsiveness to needs) and second (spatial and functional system) factors could be the challenge in this field. However, this could not show lack of inefficiency in other dimensions with gap.

The position of consolidated balance shows that desired and exiting statuses are both in low level. It means that the experts are less concern about these factors. On the contrary, in the position of growth balance, both desired and existing criteria are in high level and this shows necessity of paying special attention to these factors. In other words, experts believe that they should pay more attention to improvement of formation process and role of citizens, since this is the most underlying factor.

#### Discussion and conclusion

Nowadays, identification of urban spaces and appropriate creation of these spaces could be a way to meet needs of people of the society. However, in many cities, urban spaces have been formed as focus points of the city designed due to temporary and permanent functions in these places and the physical divisions have shown attention and presence of people. According to the concept of flexibility and combining this concept in relevant texts of this field, the research has firstly tried to investigate 3 key words of resilience, sustainability and flexibility, so that the term "resilience" means responsiveness to stresses caused by hazards and the terms "sustainability' and "flexibility" are actual and potential capabilities expected from prediction of urban space. The capabilities extracted from the literature and Delphi model included 17 items as capabilities to create flexible urban space. According to the ranking, the capabilities including compliance (compliance of urban space functions), changeability, and right to choose more options to meet needs and considering human relations (humanism) could be introduced as

| Criterion value                     |         |     |       |              |                  |      |
|-------------------------------------|---------|-----|-------|--------------|------------------|------|
| Item                                | t-value | df  | Sig   | Mean<br>diff | Confidence (95%) |      |
|                                     | 40.500  | 100 | 0.000 | 0.050        | Min              | Max  |
| 1                                   | 10.539  | 109 | 0.000 | 0.873        | 0.71             | 1.04 |
| 2                                   | 11.312  | 109 | 0.000 | 0.900        | 0.72             | 1.06 |
| 3                                   | 17.416  | 109 | 0.000 | 1.082        | 0.96             | 1.20 |
| 4                                   | 8.889   | 109 | 0.000 | 0.752        | 0.58             | 0.92 |
| 5                                   | 10.035  | 109 | 0.000 | 0.862        | 0.69             | 1.03 |
| 6                                   | 12.699  | 109 | 0.000 | 1.009        | 0.85             | 1.17 |
| 7                                   | 15.462  | 109 | 0.000 | 1.110        | 0.97             | 1.25 |
| 8                                   | 10.478  | 109 | 0.000 | 0.880        | 0.71             | 1.05 |
| 9                                   | 6.556   | 109 | 0.000 | .587         | 0.41             | 0.76 |
| 10                                  | 12.924  | 109 | 0.000 | 0.972        | 0.82             | 1.12 |
| 11                                  | 6.680   | 109 | 0.000 | 0.627        | 0.44             | 0.81 |
| 12                                  | 9.725   | 109 | 0.000 | 0.809        | 0.64             | 0.97 |
| 13                                  | 12.375  | 109 | 0.000 | 0.981        | 0.82             | 1.14 |
| 14                                  | 10.790  | 109 | 0.000 | 0.936        | 0.76             | 1.11 |
| 15                                  | 18.166  | 109 | 0.000 | 1.109        | 0.99             | 1.23 |
| 16                                  | 17.416  | 109 | 0.000 | 1.082        | 0.96             | 1.20 |
| 17                                  | 19.045  | 109 | 0.000 | 1.200        | 1.08             | 1.32 |
| 18                                  | 12.501  | 109 | 0.000 | 0.982        | 0.83             | 1.14 |
| 19                                  | 13.639  | 109 | 0.000 | 1.055        | 0.90             | 1.21 |
| 20                                  | 12.673  | 109 | 0.000 | 0.982        | 0.83             | 1.14 |
| 21                                  | 12.775  | 109 | 0.000 | 0.945        | 0.80             | 1.09 |
| 22                                  | 13.992  | 109 | 0.000 | 1.009        | 0.87             | 1.15 |
| 23                                  | 16.596  | 109 | 0.000 | 0.982        | 0.86             | 1.10 |
| 24                                  | 16.784  | 109 | 0.000 | 1.027        | 0.91             | 1.15 |
| 25                                  | 13.524  | 109 | 0.000 | 1.018        | 0.87             | 1.17 |
| 26                                  | 14.905  | 109 | 0.000 | 0.991        | 0.86             | 1.12 |
| 27                                  | 12.951  | 109 | 0.000 | 0.918        | 0.78             | 1.06 |
| 28                                  | 9.634   | 109 | 0.000 | 0.844        | 0.67             | 1.02 |
| 29                                  | 9.153   | 109 | 0.000 | 0.800        | 0.63             | 0.97 |
| 30                                  | 9.321   | 109 | 0.000 | 0.817        | 0.64             | 0.99 |
| 31                                  | 9.082   | 109 | 0.000 | 0.743        | 0.58             | 0.91 |
| 32                                  | 8.285   | 109 | 0.000 | 0.764        | 0.58             | 0.95 |
| 33                                  | 8.317   | 109 | 0.000 | 0.752        | 0.57             | 0.93 |
| Responsiveness to need              | 31.033  | 109 | 0.000 | 0.732        | 0.856            | 0.93 |
| (F1)                                |         |     |       |              |                  |      |
| Spatial and functional system (F2)  | 21.275  | 109 | 0.000 | .831         | .753             | 0.91 |
| Physical system (F3)                | 38.558  | 109 | 0.000 | 1.041        | .987             | 1.09 |
| Formation process and citizens (F4) | 36.183  | 109 | 0.000 | 0.948        | 0.896            | 1.00 |
| Energy and sustainability (F5)      | 33.275  | 109 | 0.000 | 0.822        | 0.773            | .871 |

▲ Table 9. Evaluating significance of capabilities and factors to create flexible urban space, Author (2016)

|                 |                                | Paired gaps |       |                                    |  |
|-----------------|--------------------------------|-------------|-------|------------------------------------|--|
|                 |                                | Mean        | SD    | average deviation from the<br>mean |  |
| Comparison      | Responsiveness to              | -0.0923     | .4188 | .0399                              |  |
| Comparison      | Spatial and functional system  | -0.0925     | .3617 | .0364                              |  |
| Comparison 3    | Physical system                | -0.1264     | .3846 | .0367                              |  |
| Comparison<br>4 | Formation process and citizens | 02407       | .6091 | .0580                              |  |
| Comparison<br>5 | Energy and sustainability      | -0.1953     | .6778 | .0646                              |  |
| Comparison 6    | Total status                   | -0.1286     | .5623 | .0536                              |  |

|                               | Paired gaps<br>Confidence<br>of 95%<br>Min |         | t-value | df  | Sig   |
|-------------------------------|--|---------|---------|-----|-------|
| ComparisonResponsiveness to   | -0.1714                                    | -0.0130 | -2.310  | 109 | 0.023 |
| 1 need                        | 1  |         |         |     |       |
| ComparisonSpatial and         | -0.1646                                    | -0.0203 | -2.541  | 109 | 0.012 |
| 2 functional system           |  | A       |         |     |       |
| Comparison<br>Physical system | -0.1990                                    | -0.0537 | -3.445  | 109 | 0.001 |
| ComparisonFormation process   | -0.3559                                    | -0.1256 | -4.145  | 109 | 0.000 |
| 4 and citizens                | $\sim$                                     |         | 4       | -   |       |
| ComparisonEnergy and          | -0.3233                                    | -0.0672 | -3.002  | 109 | 0.003 |
| 5 sustainability              |  |         |         |     |       |
| Comparison<br>Total status    | -0.2348                                    | 0.0231- | -2.398  | 109 | 0.018 |

Table 10. paired sample t-test (gap analysis), Author (2016)

|                                | ">(111 - 1000) | 1 1,00       |                   |
|--------------------------------|----------------|--------------|-------------------|
| Factors                        | Question       | Gap analysis | Gap analysis      |
| ,                              | No             | (desired     | (existing status) |
|                                |                | status)      |                   |
| Responsiveness to need         | 4-14-15        | 4.15         | 2.17              |
| Spatial and functional system  | 3-5-6-12-13    | 4.06         | 2.14              |
| Physical system                | 1-11           | 3.65         | 2.03              |
| Formation process and citizens | 7-8-10-16-     | 4.37         | 2.21              |
|                                | 17             |              |                   |
| Energy and sustainability      | 2-9            | 3.65         | 2.03              |

<sup>▲</sup> Table 11. Scatter of the gap between research factors

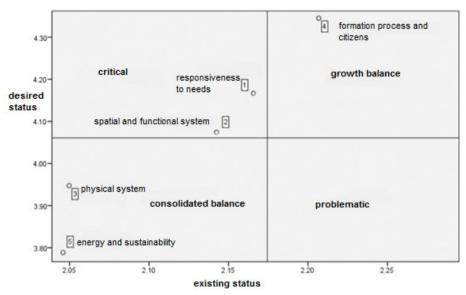


Figure 5. scatterplot of factors' gap (author, 2016)

the most important capabilities to create flexible urban space. Then, the capabilities were classified in 5 groups of fundamental capabilities of creating flexible urban space and significant different was observed between existing and desired statuses in all factors using paired sample t-test.

According to obtained results, responsiveness to needs of citizens (factor 1) and paying attention to spatial and functional system of urban space (factor 2) are the most underlying challenges to create flexible urban space in Iran, since the existing status in this sector is too weak and the expectations are too much. Critical value of a variable shows that it has some limitations and deficits in this field and the upcoming way for its development is difficult. The problem of lack of responsiveness of urban spaces to needs of citizens in majority of regions of Iran and inattentiveness of citizens to attend in these places could be a proof on this issue. Hence, paying attention to needs of citizens and considering required spatial system in urban spaces could be the main requirements of formation of urban spaces in Iran. Growing balance shows that the process of formation and control of citizens is in acceptable range; although it is expected that the factor could be improved and

the capability could gain attentions more than before. However, consolidating balance shows that there is no sufficient information or significant hope to physical system and considering the issue of energy and sustainability to create flexible urban spaces and protection of natural environment in Iran. These factors, especially issue of energy, have not gained attentions despite to their underlying role.

#### References

- 1. Asefi, M, Garshasbi, A, 2011, new developments in architecture using deformable elements. In, 02: 13. Second International Conference on architectural structures.
- 2. Ebrahimpur Aziri, M, Asil Nopasand SM and Ahmadi Saravani, M, 2015, Effect of strategic flexibility of the company's market performance: the mediating role of open innovation. Journal of Industrial Technology, No.26: 5-16.
- 3. Esteghlal, A and Ardeshiri M and E'tesam I, 2016, explaining flexible urban space design parameters using the Delphi model, Urban Management, No. 45 (Winter 2016): 239-264.
- 4. Eslami, S Gh.R. 2013, theoretical foundations of architecture: make our glasses by ourselves. Tehran: The Royal architect Science
- 5. Ismail Dokht, MR. 2011, flexibility and flexible housing. Master, the government the Ministry

- of Science, Research and Technology Tehran Art University - Faculty of Arts and Architecture.
- 6. Afhami, R. and M. Alizadeh. 2012, The aesthetics of flexible spaces. Mah-e Honar, No. 173 (January): 56-63.
- 7. Afhami, R. and M. Alizadeh, 2013, flexible housing architecture in the era of demographic trends. Mah-e Honar, No. 177 (June): 58-67.
- 8. Eghbali, R and Hesari P, 2013, modular and prefabricated approach in flexible housing. Housing and Rural Environment 0 (32): 53-68.
- 9. Brown, L.J. D Dixon and Oliver Gilhum. 2014, urban design for the urban century: space making for the people. Translated by Hussein Bahraini, Tehran University Press, No.3169, Tehran: Tehran University, Institute for Publishing.
- 10. Borhani Darian, F, 2007, flexibility in minimum housing design, Journal of Abadi, No. 20: 38-50
- 11. Bolurchi, M, 2014, The interaction of flexible spaces and vulnerability in the face of dangers and threats in urban crises. At 01: 14.
- 12. Bennett, A, 2007, culture and everyday life. Translation: L Joafshani and H Chavoshian, Akhtaran Press, publication number 145. Tehran: Akhtaran.
- 13. Bentley, I, Alan A, Maureen and Sue McGlynn. 2007, responsive environments: Handbook for designers, Mustafa Behzadfar translation, Tehran: Iran University of Science and Technology, Center for Publishing.
- 14. Hajipour, B. and M. Moradi. 2010, Organizational Flexibility and Performance: A Case Study of Arak industrial area manufacturing companies. Management Studies improvement and development 1 (20): 143-162.
- 15. Habibi, M. 2010, functional diagram of the structure design in flexible residential houses, in 01: 9. Regional Conference on Iranian homes.
- 16. Husseini, SM and Hajipour, B, 2008, Explaining the relationship between the common mentality, knowledge absorption capacity, flexibility and innovation: pharmaceutical companies of the country. Professor of Humanities 12 (management studies in Iran): 155.
- 17. Doostmohammadian, M., B. Hosseini, Taghvaei, V, 2015, metro station complexes function in times of

- crisis. Naghsh-e Jahan 2 (5): 19-30.
- 18. Eynifar, AR. 2003, model for analysis of flexibility in traditional housing. Fine arts, No. 13.
- 19. Kakuei Ezbarami M, Soheili J and Shirinkam Chori HR, 2014, The flexibility in the architecture of public spaces in the field of social approach, Sheikh Baha'i University in Isfahan.
- 20. Lang, John T. 2011, Creation of architectural theory: the role of behavioral science in environmental design. Fifth Edition. Translated by AR Eynifar, Tehran University Press, 2557. Tehran: Tehran University, Publishing and Printing Institute.
- 21. Lynch, K. 2002, Theory of City Form. Translated by Hussein Bahraini. Tehran University, Institute for Publishing and Printing Tehran.
- 22. Majedi, H, Mansuri E and Haji Ahmadi A, 2011, redefine urban space (case study: Vali Asr Axis between the Vali Asr Square to Vali Asr Intersection). Urban Management, No. 27 (April): 263-283.
- 23. mardomi, K and M. Delshad. 2010, flexible learning environment. Journal of Iranian Architectural Association, No. 1: 109-118.
- 24. Mahdavinejad, MJ, Farajollahi Rad A, Karam A, 2011, flexible architecture, approach to architectural and structural harmony In 02: 9. Second International Conference on architectural structures.
- 25. Mir Moghtadayi, M, 2011, the principles of free construction of mass housing projects. Researchapplied achievements, No. 15 series. Tehran: Building and Housing Research Center.
- 26. Allan, Penny and Martin Bryant. 2011. "Resilience As A Framework For Urbanism And Recovery." Journal Of Landscape Architecture 6 (2).
- 27. Amaratunga, Dilanthi and Richard Haigh. 2011. Post-Disaster Reconstruction Of The Built Environment: Rebuilding For Resilience. John Wiley & Sons.
- 28. Barnett, Jon. 2001. "Adapting To Climate Change In Pacific Island Countries: The Problem Of Uncertainty." World Development 29 (6): 977–993.
- 29. Bentley, Ian, Sue McGlynn, Graham Smith, Alan Alcock and Paul Murrain. 2013. Responsive Environments. Routledge.
- 30. Chau, Loon Wai. 2000. Designing Better City

- Centres: Toward Improving Sustainability And Livability. Queensland University of Technology, Brisbane.
- 31. Davic, Robert D. and Hartwell H. Welsh. 2004. "On The Ecological Roles Of Salamanders." Annual Review Of Ecology, Evolution, And Systematics 35: 405-434.
- 32. De Toni, Alberto and Stefano Tonchia. 2005. "Definitions And Linkages Between Operational And Strategic Flexibilities." Omega 33 (6): 525– 540.
- 33. Dittoe, William and Nat Porter. 2007. "Appealing Spaces." American School & University 80 (2): 26.
- 34. Dudek, Mark. 2012. Architecture Of Schools: The New Learning Environments. Routledge.
- 35. Durmisevic, Elma and Patrick Linthorst. 2000. "Industrialization Of Housing (Building With Systems)." CIB REPORT, 275-282.
- 36. Eckart, Jochen. 2012. "Flexible Urban Drainage Systems In New Land-Use Areas." Graduate Theses and Dissertations, University of South Florida.
- 37. Forty, Adrian. 2000. Words And Buildings: A Vocabulary Of Modern Architecture. Thames & Hudson.
- 38. Gehl, Jan. 2013. Cities For People. Island Press.
- 39. Godschalk, David R. 2003. "Urban Hazard Mitigation: Creating Resilient Cities." Natural Hazards Review 4 (3).
- 40. Golden, William and Philip Powell. 2000. 'To- 54. Paumier, Cy. 2004. Creating A Vibrant City wards A Definition Of Flexibility: In Search Of The Holy Grail." Omega 28 (4): 373–384.
- 41. Habraken, N. John. 2008. "Design For Flexibility." Building Research & Information 36 (3): 290-296.
- 42. Hitt, Michael A, Barbara W. Keats and Samuel M. DeMarie. 1998. 'Navigating In The New Competitive Landscape: Building Strategic Flexibility And Competitive Advantage In The 21st Century." The Academy Of Management Executive 12 (4): 22-42.
- 43. Hocke, Stefan. 2004. Flexibilitätsmanagement In Der Logistik: Systemtheoretische Fundierung Und Simulation Logistischer Gestaltungsparameter. Lang.

- 44. Hulsmann, Michael, Jörn Grapp and Ying Li. 2006. "Strategic Flexibility In Global Supply Chains Competitive Advantage By Autonomous Cooperation." In. Loughborough, United Kingdom.
- 45. Kaluza, Bernd and Thorsten Blecker. 2005. "Flexibilität-State Of The Art Und Entwicklungstrends." Erfolgsfaktor Flexibilität, 1–25.
- 46. Leach, Neil. 2003. Rethinking Architecture: A Reader In Cultural Theory. London and New York: Routledge.
- 47. "Longman English Dictionary Online." 2016. http://www.ldoceonline.com/.
- 48. Lynch, Kevin. 1984. Good City Form. MIT Press.
- 49. Malofiy, Michael. 1998. "Order And Flexibility: Their Coexistence As Architectural Principle." Thesis, Virginia Tech.
- 50. Montgomery, John. 1998. "Making A City: Urbanity, Vitality And Urban Design." Journal Of Urban Design 3 (1): 93-116.
- 51. Moughtin, Cliff. 2007. Urban Design: Street And Square. Routledge.
- 52. Nadkarni, Sucheta and V. K. Narayanan. 2007. "Strategic Schemas, Strategic Flexibility, And Firm Performance: The Moderating Role Of Industry Clockspeed." Strategic Management Journal 28 *(3)*: 243–270.
- 53. "Oxford Dictionaries Dictionary, Thesaurus, & Grammar." 2016. http://www.oxforddictionaries.com/.
- Center: Urban Design And Regeneration Principles. Washington, D.C: Urban Land Institute.
- 55. Pena, William M. and Steven A. Parshall. 2012. Problem Seeking: An Architectural Programming Primer. John Wiley & Sons.
- 56. Reilly, Peter Andrew. 2001. Flexibility At Work: Balancing The Interests Of Employer And Employee. Gower Publishing, Ltd.
- 57. Roberts, Norman and Gary J. Stockport. 2014. "Defining Strategic Flexibility." In The Flexible Enterprise, edited by Sushil and Edward A. Stohr, 37-
- 45. Flexible Systems Management. Springer India.
- 58. Sanchez, Ron. 1995. "Strategic Flexibility In Product Competition." Strategic Management Journal 16 (S1): 135-159.

- 59. Schneider, Tatjana and Jeremy Till. 2007. Flexible Housing. Architectural Press.
- 60. Sennett, Richard. 2006. Der Flexible Mensch: Die Kultur Des Neuen Kapitalismus. Berliner Taschenbuch-Verlag.
- 61. Siu, Kin Wai Michael and Kwun Sing Leo Wong. 2015. "Flexible Design Principles: Street Furniture Design For Transforming Environments, Diverse Users, Changing Needs And Dynamic Interactions." Facilities 33 (9/10): 588–621.
- 62. Thompson, Catharine Ward. 2002. "Urban Open Space In The 21st Century." Landscape And Urban Planning, Landscape of the future, The future of Landscape Architecture Education.
- 63. Tilio, Lucia, Beniamino Murgante, Francesco Di Trani, Marco Vona and Angelo Masi. 2011. "Resilient City And Seismic Risk: A Spatial Multicriteria Approach." In Computational Science And Its Applications - ICCSA 2011, edited by Beniamino Murgante, Osvaldo Gervasi, Andrés Iglesias, David Taniar, and Bernady O. Apduhan, 410–422.
- 64. Tsong, Teh Bor. 2011. "Public Spaces Urhan Environment," B. Urhan and Regional Planning Hons UTM.
- 65. UNISDR. 2010. International Strategy For Disaster Reduction-Making Cities Resilient: My City Is Getting Ready, 2010–2011. World Disaster Reduction Campaign.
- 66. Upton, David M. 1994. "The Management Of Manufacturing Flexibility." California Management Review 36 (2): 72–89.
- 67. Watkins, Chris, Caroline Lodge and Ron Best. 2002. Tomorron's Schools: Towards Integrity. Routledge.
- 68. Wurman, Richard. 1986. What Will Be Has Always Been: The Words Of Louis I. Kahn. New York: Rizzoli.

